Culigan

Culligan® High Efficiency Automatic Water Softener Owners Guide





## Attention Culligan Customer

The installation, service and maintenance of this equipment should be rendered by a qualified and trained service technician. Your local independently operated Culligan dealer employs trained service and maintenance personnel who are experienced in the installation, function and repair of Culligan equipment. This publication is written specifically for these individuals and is intended for their use.

We encourage Culligan users to learn about Culligan products, but we believe that product knowledge is best obtained by consulting with your Culligan dealer. Untrained individuals who use this manual assume the risk of any resulting property damage or personal injury.



WARNING! Electrical shock hazard! Prior to servicing equipment, disconnect power supply to prevent electrical shock.

NOTICE This system is not intended for use where water is microbiologically unsafe or with water of unknown quality.

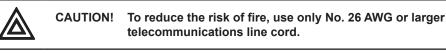
|--|--|--|

WARNING! If incorrectly installed, operated or maintained, this product can cause severe injury. Those who install, operate, or maintain this product should be trained in its proper use, warned of its dangers, and should read the entire manual before attempting to install, operate, or maintain this product.



WARNING! This device complies with part 15 of the FCC rules subject to the two following conditions: 1) This device may not cause harmful interference, and 2) This device must accept all interference received including interference that may cause undesired operation.

This equipment complies with Part 15 of the FCC rules. Any changes or modifications not expressly approved by the manufacturer could void the user's authority to operate the equipment. Changes or modifications not expressly approved by the party responsible for compliance could void the user's authority to operate the equipment.



CAUTION! This product is not to be used by children or persons with reduced physical, sensory or mental capabilities, or lack of experience or knowledge, unless they have been given supervision or instruction.



CAUTION! Children should be instructed not to play with this appliance.



CAUTION! If the power cord from the transformer to the unit looks or becomes damaged, the cord and transformer should be replaced by a Culligan Service Agent or similarly qualified person in order to avoid a hazard.

Products manufactured and marketed by Culligan International Company (Culligan) and its affiliates are protected by patents issued or pending in the United States and other countries. Culligan reserves the right to change the specifications referred to in this literature at any time, without prior notice. Culligan, AquaSensor, Tripl-Hull, and SoftMinder are trademarks of Culligan International Company or its affiliates.

Culligan International Company 9399 West Higgins Road, Suite 1100 Rosemont, Illinois 60018 1-847-430-2800 www.culligan.com



## Contents

About this Manual4
Thank You <u>5</u>
Specifications
Introduction9
How Your Water Conditioner Works
The Culligan Process
Modes of Operation
Salt Supply, Usage and Service
Care and Cleaning of Your Water Conditioner
Cleaning Out the Salt Storage Tank
Sanitizing Procedure
Navigating the Menus and Keypad <u>18</u>
Set Date and Time
Information
Regeneration
Error Codes
When and How to Bypass Your Water Conditioner
Things to Check Before You Call for Service
Performance Data Sheet
Important Data on Your Water Softener
Parts List
Culligan Limited Warranty



## About this Manual

#### This manual:

- · Familiarizes the operator with the equipment
- · Explains installation and setup procedures
- Provides basic programming information
- Explains the various modes of operation
- Gives specifications and troubleshooting information

#### **Read this Manual First**

Before you operate the Culligan High Efficiency Automatic Water Softener, read this manual to become familiar with the device and its capabilities.

Installation or maintenance done on this system by an untrained service person can cause major damage to equipment or property damage. Not adhering to the recommended service/ maintenance can cause damage to equipment or property damage.

#### Safe Practices

Throughout this manual there are paragraphs set off by special headings.

Notice (or Note) is used to emphasize installation, operation or maintenance information which is important, but does not present any hazard. For example,

NOTICE The nipple must extend no more than 1 inch above the cover plate.

Caution is used when failure to follow directions could result in damage to equipment or property.



CAUTION! Disassembly while under water pressure can result in flooding.

Warning is used to indicate a hazard which could cause injury or death if ignored.



WARNING! Electrical shock hazard! Unplug the unit before removing the timer mechanism or cover plates!

The CAUTION and WARNING paragraphs are not meant to cover all possible conditions and situations that may occur. Understand that common sense, caution, and careful attention are conditions which cannot be built into the equipment. These MUST be supplied by the personnel installing, operating, or maintaining the system.

Be sure to check and follow the applicable plumbing codes and ordinances when installing this equipment. Local codes may prohibit the discharge of sanitizing or descaling solutions to drain.

Use protective clothing and proper face or eye protection equipment when handling chemicals or tools.

NOTICE	The Culligan High Efficiency Softener is not intended for use with water that is microbiologically unsafe or of unknown quality without adequate disinfection either before or after the system.
NOTE:	Check with your public works department for applicable local plumbing and sanitation codes. Follow local codes if they differ from the standards used in this manual. To ensure proper and efficient operation of the Culligan High Efficiency Filter to your full satisfaction, carefully follow the instructions in this manual.



Thank You

#### Welcome To Your New World of Better Living with Culligan Water.

The Culligan High Efficiency and High Efficiency Upflow are tested and certified by WQA against NSF/ANSI Standard 372, CSA B483.1, and NSF/ANSI Standard 44 for the effective reduction of hardness (calcium and magnesium), barium, and radium 226/228, as verified and substantiated by test data.

The Culligan HE Water Softeners with Soft-Minder® Meter and Aqua-Sensor® sensing device are registered for sale with the State of California and the State of Iowa.

The Culligan HE Municipal Water Softeners are tested and certified by WQA against NSF/ANSI Standard 372, CSA B483.1, and NSF/ANSI Standard 44 for the effective reduction of hardness (calcium and magnesium), and NSF/ANSI Standard 42 for the effective reduction of Chlorine Taste and Odor, as verified and substantiated by test data.

The Culligan HE Water Softener Outdoor Controller Enclosure complies with the UL 50/50E standards for an IP46 Enclosure Rating.

For installations in Massachusetts, the Massachusetts Plumbing Code 248 CMR shall be adhered to. Consult your licensed plumber for installation of this system. This system and its installation must comply with state and local regulations. The use of saddle valves is not permitted.

If this is your first experience having soft, conditioned water in your home, you'll be amazed at the marvelous difference it makes. We promise that you'll never want to be without it again.

Congratulations, too, on selecting one of the "first family" of water conditioners in the prestigious Culligan High Efficiency Water Softeners. With Culligan's many years of knowledge and experience in water treatment, you can be confident that the model you selected has been designed and engineered to provide years of service with a minimum of care and attention.

Some localities have corrosive water. A water softener cannot correct this problem and so its written warranty disclaims liability for corrosion of plumbing lines, fixtures or appliances. If you suspect corrosion, your Culligan Dealer has equipment to control the problem.

NOTICE Sodium Information: Water softeners using sodium chloride for regeneration add sodium to the water. Persons who are on sodium restricted diets should consider the added sodium as part of their overall sodium intake.

#### Serial Numbers

The control valve serial number is located on the back of the electrical enclosure.

The media tank serial number is located on the top surface of the tank.

NOTE: DO NOT remove or destroy the serial number. It must be referenced on request for warranty repair or replacement.







## **Specifications**

## Culligan High Efficiency Softener—Downflow Regeneration

Culligari riigii L	-		nnow nege			
	9" Model	10" Model	12" Model	14" Model		
Control Valve	1" Reinforced Thermoplastic w/ HE Circuit Boards					
Overall Conditioner Ht	56 in	62 in	60 in	73 in		
Media Tank Design		Quadra	-Hull™			
Media Tank Dimensions (Dia x Ht)	9 x 48 in	10 x 54 in	12 x 52 in	14 x 65 in		
Salt Storage Tank Dimensions (Dia x Ht)	16 x 43 in or 18 x 43 in	16 x 43 in or 18 x 43 in	18 x 43 in	24 x 42 in		
Exchange Media, Type and Quantity	Cullex® Media,1.0 ft <sup>3</sup>	Cullex Media, 1.5 ft <sup>3</sup>	Cullex Media, 2.0 ft <sup>3</sup>	Cullex Media, 3.0 ft <sup>3</sup>		
Underbedding, Type and Quantity	Cullsan® Underbedding, 12 lb	Cullsan Underbedding, 15 lb	Cullsan Underbedding, 20 lb	Cullsan Underbedding, 25 lb		
Exchange Capacity	17,854 gr @ 4.0 lb	26,781 gr @ 6.0 lb	31,352 gr @ 7.0 lb	42,548 gr @10.5 lb		
@ Salt Dosage Per	27,108 gr @ 8.0 lb	40,662 gr @ 12.0 lb	48,458 gr @ 16.0 lb	67,146 gr @ 24 lb		
Recharge	31,736 gr @ 12.0 lb	47,604 gr @ 18.0 lb	59,267 gr @ 18.0 lb	87,987 gr @ 36 lb		
Efficiency rated dosage <sup>1</sup>	4,463 gr/lb @ 4 lb salt dosage	4,463 gr/lb @ 6 lb salt dosage	4,479 gr/lb @ 7 lb salt dosage	4,052 gr/lb @ 10.5 lb salt dosage		
Freeboard to Media <sup>2</sup>	14.5 in	14.5 in 16 in		25 in		
Freeboard to Underbedding <sup>3</sup>	44.5 in	47.5 in	46 in	59 in		
Salt Storage Capacity	250 lb or 375 lb	250 lb or 375 lb 250 lb or 375 lb		600 lb		
Rated Service Flow @ Pressure Drop	$\sim$ $1 $ $9$ $(1 $ and $(a)$ $12$ nsi $1 $ $9$		10.0 gpm @ 11 psi	10.6 gpm @ 11 psi		
Auxiliary Flow Rate <sup>4</sup>	10.8 gpm @ 15 psi	psi 11.0 gpm @ 15 psi 12.6 gpm @ 15 psi		12.8 gpm @ 15 psi		
Total Hardness, Maximum	75 gpg	99 gpg 99 gpg		99 gpg		
Total Iron, Maximum	Total Iron, Maximum 5 ppm					
Hardness to Iron Ratio, Minimum	8 gpg to 1 ppm					
Operating Pressure	20-125 psi (138–862 kPa)					
Operating Pressure (Canada)		20-90 psi (13	38–621 kPa)			
Operating Temperature	33-120°F (0–49°C)					
Electrical Requirements 28 VDC/60 Hz		C/60 Hz				
Electrical Power Consumption, Min/Max	8.4 Watts/21.6 Watts					
Drain Flow, Maximum⁵	2.5 gpm	2.5 gpm 4.0 gpm 5.3 gp		5.3 gpm		
Recharge Time, Average <sup>6</sup> Recharge Water	78 minutes	67 minutes	62 minutes	76 minutes		
Consumption, Average <sup>6</sup>	47 gallons	60 gallons	124 gallons	167 gallons		

<sup>1</sup>The efficiency rated dosage is only valid at the stated salt dosage and is efficiency rated according to NSF/ANSI 44. <sup>2</sup>Measured from top of media to top surface of tank threads. (Backwashed and drained).

<sup>3</sup>Measured from top of underbedding to top surface of tank threads. <sup>4</sup>Auxiliary flow rates do not represent the maximum service flow rate used for determining the softener's rated capacity and efficiency. Continuous operation at these flow rates greater than the maximum service flow rate might affect capacity and efficiency performances.

<sup>5</sup>Backwash at 120 psi (830 kPa).

<sup>6</sup>10 minute backwash, 4 lb 9" model, 6 lb. 10" model, 7 lb. 12" model or 12 lb. 14" model salt dosage.



## Culligan High Efficiency™ Softener—Upflow Regeneration

	9" Model	10" Model	
Control Valve	1" Reinforced Thermoplastic with HE Circuit Board		
Overall Conditioner Height	56 in	62 in	
Media Tank Design	Quadra-	Hull™	
Media Tank Dimensions (Dia x Ht)	9 x 48 in	10 x 54 in	
Salt Storage Tank Dimensions (Dia x Ht)	16" x 43" or	18" x 43"	
Exchange Media, Type and Quantity	Cullex® Media, 1.0 ft <sup>3</sup>	Cullex Media, 1.5 ft <sup>3</sup>	
Underbedding, Type and Quantity	Cullsan® Underbedding, 12 lb	Cullsan Underbedding, 15 lb	
Exchange Capacity @ Salt Dosage Per Recharge	9,792 gr @ 2.0 lb	15,314 gr @ 3.0 lb	
	17,366 gr @ 4.0 lb	24,999 gr @ 6.0 lb	
	27,306 gr @ 8.0 lb	37,674 gr @ 12.0 lb	
Efficiency Rated Dosage <sup>1</sup>	4,896 gr/lb @ 2 lb salt dosage	5,105 gr/lb @ 3 lb salt dosage	
Proportional Brining Efficiency Rating <sup>2</sup>	5,760 gr/lb @ 2 lb salt dosage	5,898 gr/lb @ 6 lb salt dosage	
Freeboard to Media <sup>3</sup>	14.5 in	14.5 in	
Freeboard to Underbedding⁴	44.5 in	47.5 in	
Salt Storage Capacity	250 lb or 375 lb		
Rated Service Flow @ Pressure Drop	9.0 gpm @ 11 psi	9.4 gpm @ 12 psi	
Auxiliary Flow Rate⁵	10.8 gpm @ 15 psi	11.0 gpm @ 15 psi	
Total Hardness, Maximum	30 gpg		
Total Iron, Maximum	2 pp	om	
Hardness to Iron Ratio, Minimum	8 gpg to	1 ppm	
Operating Pressure	20-125 psi (138–862 kPa)		
Operating Pressure (Canada)	20-90 psi (138–621 kPa)		
Operating Temperature	33-120°F (0–49°C)		
Electrical Requirements	28 VDC/60 Hz		
Electrical Power Consumption, Min/Max	8.4 watts/21.6 watts		
Drain Flow, Maximum <sup>6</sup>	2.2 gpm	2.3 gpm	
Recharge Time, Average <sup>7</sup> Recharge Water	68 minutes	57 minutes	
Consumption, Average <sup>7</sup> (Evaluated by WQA)	33 gallons 35 gallons		
Consumption, Average <sup>8</sup> (Not evaluated by WQA)	25.5 gallons	27.5 gallons	

<sup>1</sup>The efficiency rated dosage is only valid at the stated salt dosage and 5-minute backwash. It is efficiency rated according to NSF/ANSI 44. <sup>2</sup>The Proportional Brining Efficiency Rating assumes a 20 percent reserve capacity at the time of regeneration that is typical of what the manufacturer expects under real-world operation. Proportional brining is not measured by NSF/ANSI44, and so this claim is not, and can not, be rated to NSF/ANSI44.

<sup>3</sup>Measured from top of media to top surface of tank threads. (Backwashed and drained).

<sup>4</sup>Measured from top of underbedding to top surface of tank threads.

<sup>5</sup>Auxiliary flow rates do not represent the maximum service flow rate used for determining the softener's rated capacity and efficiency. Continuous operation at these flow rates greater than the maximum service flow rate might affect capacity and efficiency performances.. <sup>6</sup>Backwash at 120 psi (830 kPa).

75-minute backwash, 2lb 9" model, 6lb 10" model. These values have been tested and certified by WQA.

<sup>8</sup>2-minute backwash, 2lb 9" model, 6lb 10" model. These values are based on the manufacturer recommended backwash time.



## Culligan High Efficiency™ Softener—Municipal

	9" Model	10" Model	12" Model	14" Model		
Control Valve	1" Reinforced Thermoplastic w/ HE Circuit Boards					
Overall Conditioner Height	54 in 60 in 58 in			71 in		
Media Tank Design		Quadra	- a-Hull™			
Media Tank Dimensions (Dia x Ht)	9 x 48 in	10 x 54 in	12 x 52 in	14 x 65 in		
Salt Storage Tank Dimensions (Dia x Ht)	16 x 43 in or 18 x 43 in	16 x 43 in or 18 x 43 in	18 x 43 in	24 x 42 in		
Exchange Media, Type and Quantity	Cullex® Media, 0.8 ft <sup>3</sup>	Cullex® Media, 1.0 ft <sup>3</sup>	Cullex® Media, 1.5 ft³	Cullex® Media, 2.3 ft <sup>3</sup>		
Carbon Media, Quantity	6 lbs	8 lbs	12 lbs	18 lbs		
Underbedding, Type and Quantity	Cullsan <sup>®</sup> Underbedding, 12 lb	Cullsan <sup>®</sup> Underbedding, 15 lb	Cullsan <sup>®</sup> Underbedding, 20 lb	Cullsan® Underbedding, 25 lb		
Exchange Capacity @ Salt Dosage Per Recharge	17,119 gr @ 4.0 lb 25,232 gr @ 8.0 lb 27,806 gr @ 12.0 lb	21,399 gr @ 5.0 lb 28,534 gr @ 10.0 lb 34,758 gr @ 15.0 lb	29,062 gr @ 7.0 lb 43,990 gr @ 18.0 lb 49,343 gr @ 30.0 lb	42,943 gr @ 10.7 lb 54,497 gr @ 18.0 lb 66,230 gr @ 28.0 lb		
Efficiency rated dosage <sup>1</sup>	4,280 gr/lb @ 4 lb salt dosage	4,280 gr/lb @ 5 lb salt dosage	4,152 gr/lb @ 7 lb salt dosage	4,346 gr/lb @ 9.2 lb salt dosage		
Chlorine Taste and Odor Capacity	300,000 gallons	339,000 gallons	621,000 gallons	935,000 gallons		
Freeboard to Media <sup>2</sup>	15.75 in	19.5 in	17.31 in	25.89 in		
Freeboard to Underbedding <sup>3</sup>	44.5 in	47.5 in	46 in	59 in		
Salt Storage Capacity	250 lb c	r 375 lb	375 lb	650 lb		
Rated Service Flow @ Pressure Drop	9.0 gpm @ 11.0 psi	9.4 gpm @11.0 psi	10.0 gpm @11.0 psi	10.6 gpm @11.0 psi		
Total Hardness, Maximum		15	gpg			
Total Iron, Maximum		0 p	pm			
Color		Less 1	Than 1			
Turbidity		Less Tha	an 5 NTU			
ТОС		Less Thar	n 0.5 PPM			
Operating Pressure		20-125 psi (1	38–862 kPa)			
Operating Pressure (Canada)		20-90 psi (13	38–621 kPa)			
Operating Temperature	33-120°F (0–49°C)					
Electrical Requirements		28 VD0	C/60 Hz			
Electrical Power Consumption, Min/Max		8.4 Watts/	21.6 Watts			
Drain Flow, Maximum⁴	2.6 gpm	2.6 gpm	3.7 gpm	6.2 gpm		
Recharge Time, Average⁵ Recharge Water	78 min	67 min	62 min	76 min		
Consumption, Average⁵	70 gal	70 gal	109 gal	170 gal		

<sup>1</sup>The efficiency rated dosage is only valid at the stated salt dosage and is efficiency rated according to NSF/ANSI 44. <sup>2</sup>Measured from top of media to top surface of tank threads. (Backwashed and drained). <sup>3</sup>Measured from top of underbedding to top surface of tank threads.

<sup>4</sup>Backwash at 120 psi (830 kPa).



## It's All So Easy, So Economical, So Efficient, So Enjoyable!

#### Kind To Skin And Complexion

Soft water will help prevent red, itchy or dry skin because there are no hardness impurities to cause soreness, no soap curd to coat the skin. Shaving is easier, smoother—either with a blade or electric shaver.

#### **Bathing And Showering**

You'll use far less soap with conditioned water. Use your soap very sparingly—not as you did before soft water. Just a quick rinse removes all lather, leaving your skin pleasantly smooth and silky because now it's free of sticky soap curd and film.

#### Saves Washing Costs. Helps Control Environmental Pollution

Soft water washes whiter and cleaner with less soap or detergent. Because the hardness impurities are removed, your soap can concentrate solely on washing. People usually find that they can reduce the amount of soap they use substantially. If you normally use a cup per wash load with hard water, try using 1/3 cup depending on the size of your wash load and the degree of soil. Different amounts are required, but you can use less with softened water. An added bonus is the fact that your washable fabrics will last longer.

#### Super Hair Conditioning

Soft water is great for scalp and hair care. No insoluble deposits are formed. Hair is shinier, softer, more manageable. Reduce the amount of shampoo you have normally used.

#### **Dishes Are A Delight**

Washed by hand or in a dishwasher, glassware, dishes, and silver wash cleaner and easier. Follow your dishwasher manufacturer's instructions. Soft water promotes sanitation because no greasy hard water film can form to collect or harbor bacteria.

#### Easier Housekeeping, Gleaming Fixtures

You'll be amazed at the marvelous difference. Just a swish of the cloth, and the bathtub or shower and fixtures are clean and sparkling. Imagine, no scouring! No hard water scum to cause rings, streaks, spots, and stains. To keep their gleaming luster, simply wipe fixtures with a towel after use. Formica, tile, walls, floors, woodwork surfaces clean easier, stay clean longer. You'll save on cleaning aids and save on time.

#### Saves Water-Heating Energy, Helps Water-Using Appliances

Soft water reduces the formation of rock-like hard water scale that encrusts water heaters, hot water pipes, shower heads, and water-using appliances. This scale can cause premature maintenance and failure.

Elimination of hard water also provides substantial energy savings because scale acts as an insulator, wasting electricity or gas used to heat water.

#### Water For Lawns And Household Plants

If possible, lawn sprinkling faucets should be supplied with hard water primarily because it is not economical to soften so much water.

Household plants are much more sensitive than lawns with respect to the kind of water which is best. First, because they receive no rainfall and, second, there is little or no drainage of the soil. Preferably they should be watered with rainwater or water which is low in mineral content such as distilled or demineralized water. Softened water is not recommended for house plants because a build-up of sodium in the soil may interfere with efficient absorption of water by the plant root system. Additional information may be obtained from your independently operated Culligan dealer.

#### **Culligan Municipal Softener**

With the Culligan Municipal softener you will experience the above benefits in addition to the reduction of chlorine taste and odor for a fresh, clean taste and smell.

## Introduction



## How Your Water Conditioner Works

## Why Water Gets Hard And How It Is Softened

All of the fresh water in the world originally falls as rain, snow, or sleet. Surface water is drawn upward by the sun, forming clouds. Then, nearly pure and soft as it starts to fall, it begins to collect impurities as it passes through smog and dust-laden atmosphere. And as it seeps through soil and rocks it gathers hardness, rust, acid, unpleasant tastes and odors.

Water hardness is caused primarily by limestone dissolved from the earth by rainwater. Because of this, in earlier times people who wanted soft water collected rainwater from roofs in rain barrels and cisterns before it picked up hardness from the earth.

Some localities have corrosive water. A softener cannot correct this problem and so its written warranty disclaims liability for corrosion of plumbing lines, fixtures or appliances. If you suspect corrosion, your Culligan dealer has equipment to control the problem.

Iron is a common water problem. The chemical/physical nature of iron found in natural water supplies is exhibited in four general types:

- 1. **Dissolved Iron**—Also called ferrous or "clear water" iron. This type of iron can be removed from the water by the same ion exchange principle that removes the hardness elements, calcium and magnesium. Dissolved iron is soluble in water and is detected by taking a sample of the water to be treated in a clear glass. The water in the glass is initially clear, but on standing exposed to the air, it may gradually turn cloudy or colored as it oxidizes.
- Particulate Iron—Also called ferric or colloidal iron. This type of iron is an undissolved particle of iron. A softener will remove larger particles, but they may not be washed out in regeneration effectively and will eventually foul the ion exchange resin. A filtering treatment will be required to remove this type of iron.
- Organic Bound Iron—This type of iron is strongly attached to an organic compound in the water. The ion exchange process alone cannot break this attachment and the softener will not remove this type of iron.
- 4. **Bacterial Iron**—This type of iron is protected inside a bacteria cell. Like the organic bound iron, it is not removed by a water softener.

When using a softener to remove both hardness and dissolved iron it is important that it regenerates more frequently than ordinarily would be calculated for hardness removal alone. Although many factors and formulas have been used to determine this frequency, it is recommended that the softener be regenerated when it has reached 50–75% of the calculated hardness alone capacity. This will minimize the potential for bed fouling. (Iron removal claims have not been verified by the Water Quality Association.)

If you are operating a water softener on clear water iron, regular resin bed cleaning is needed to keep the bed from coating with iron. Even when operating a softener on water with less than the maximum of dissolved iron, regular cleanings should be performed. Clean every six months or more often if iron appears in your conditioned water supply. Use resin bed cleaning compounds carefully following the directions on the container.

# NOTICE Do not use where the water is microbiologically unsafe or with water of unknown quality without adequate disinfection before or after the unit.



The Culligan


Process

Your Culligan water conditioner consists of three basic components, (A) the Control Valve, (B) the Mineral Tank, and (C) the Brine System.

## A. Control Valve

The exclusive Culligan control valve automatically performs a variety of tasks that are necessary for the proper operation of your water conditioner. These tasks, commonly referred to as cycles or operating positions, are **Service, Regeneration,** and **Brine Refill**.

- Service: While the control valve is in the service cycle, hard water is directed down through the column of Cullex<sup>®</sup> resin where hardness minerals are removed from the water. The softened water is then directed into your household plumbing lines. The ability of the Cullex resin to remove hardness minerals needs to be periodically replenished; this is referred to as Regeneration.
- 2. **Regeneration:** While the control valve is in the regeneration cycle, water is first directed up through the column of Cullex resin to flush accumulated sediment out of the resin and down the drain. Then, the regenerant brine solution is



slowly drawn from the bottom of the salt storage tank of the Brine System and is directed down through the column of Cullex resin, restoring the ability of the resin to remove hardness minerals from your water supply. Once completed, the regeneration cycle is followed by Brine Refill.

3. **Brine Refill:** While the control valve is in the brine refill cycle, a predetermined amount of water is directed to the salt storage tank of the Brine System so that additional salt can be dissolved to provide the brine solution that will be needed for the next regeneration cycle.

## **B. The Mineral Tank**

The Mineral Tank contains the Cullex resin column, Cullsan<sup>®</sup> underbedding, and an outlet manifold (the Culligan Municipal also includes carbon media for chlorine taste & odor reduction). The number of gallons of hard water that can be softened by the Cullex resin column before it needs regeneration is called the "capacity" of the resin column, and depends upon the amount of hardness minerals in each gallon of water (expressed as grains per gallon) and upon the amount of regenerant brine solution (expressed as pounds of salt) passed through the resin column during regeneration.

Your Culligan service person, taking into account the hardness of your water and the amount of softened water your household may reasonably expect to use each day, has carefully established how often the softener will regenerate and how much salt will be used for each regeneration. This will ensure that all of your soft water needs will be fulfilled without using an excessive amount of salt.

## C. The Brine System

The Brine System consists of a salt storage container and hydraulic Dubl-Safe<sup>™</sup> valve. The salt storage container holds the salt that is used to make the regenerant brine solution. The hydraulic Dubl-Safe valve limits the amount of water that is returned to the salt storage tank during the brine refill cycle.

Because a predetermined amount of salt is dissolved with each brine refill cycle, the salt must be periodically replenished in order to maintain efficient operation. Your Culligan service person will be able to tell you about how often salt must be added to the salt storage container.



# Modes of Operation

#### Water Meter Mode

In water meter mode, the controller keeps track of the quantity of water that has flowed through the resin bed. Based on the influent water hardness and the hardness capacity of the resin bed, a service life expectancy in the quantity of softened water is calculated and programmed into the control. When the set point is reached, regeneration is triggered. If the predict mode is not selected the regeneration will start at time of regeneration. In immediate mode the regeneration starts as soon as the regeneration signal is provided. If time clock backup is set and the capacity has not been exhausted but the days since last regen is greater than time clock backup, setting the softener will immediately regenerate.

#### Aqua-Sensor® Mode

The Aqua-Sensor is a conductivity probe that senses when the hardness front passes through the resin bed. It functions independently of the influent water hardness so therefore, is useful in conditions when the influent water hardness varies throughout the year. It provides for the most efficient mode of operation. In addition to sensing when a resin bed is exhausted, it can also be used to determine when the brine solution is rinsed from the resin bed during the Brine Draw/Slow Rinse cycle triggering the control to move to fast rinse. This patented feature provides water savings by optimizing the amount of rinse water required to completely rinse out the resin bed.

#### **Smart Brine Tank Probe**

The smart brine tank probe monitors conditions inside the brine tank. It predicts when salt needs to be added to the brine tank, detects the presence of salt-bridging, eductor line plugging and brine tank overfilling.

## **Wireless Remote Control**

The wireless remote control displays the current status of the water softener or filters and allows for remote control. It can be located up to 200 feet away from the softener (depending upon building construction materials). The wireless remote displays information about softener performance, problems, days of salt remaining and allows remote control for regeneration.

The wireless remote control is designed to communicate at 915 MHz and to work without interference with other 915 MHz devices such as cordless telephones and baby monitors.

#### Modem

The modem allows for the system to be remotely monitored detecting problems before they occur, to schedule salt delivery when it is needed and to keep the system software up to date with the latest advances.

## Culligan Connect™

The Culligan Connect™ interface is an intuitive mobile app and is available on both iOS and Android.

Users will see their daily and weekly usage patterns graphically represented and instantly updated each time they open the app. In addition, low salt alerts and the ability to put the unit in bypass mode or regeneration from anywhere offer an all new level of control and convenience.

#### **Manual Regeneration**

Manual regeneration can be initiated via the softener control valve or wireless remote display. Manual regeneration can be initiated to begin regeneration immediately or that night. To immediately initiate regeneration, press and hold  $\checkmark$  for at least ten (10) seconds. To cancel a delayed regeneration, press and hold  $\checkmark$  for at least ten (5) seconds.



## **Predict Mode**

The Predict Mode is used with the flow meter to determine the optimum regeneration point. Before the regeneration starts, the control will compare the remaining capacity value with the average daily water use. If the average daily water usage is less than the reserve capacity, the controller will wait 24 more hours before regeneration. If the reserve capacity is less than the average daily water usage, the control will initiate regeneration. This works in delay mode only. At any time, if the total capacity value is reached, the control will initiate an immediate regeneration.

#### **Pre-Rinse Mode**

The Pre-rinse mode is used to pre-rinse the softener resin bed or filter media. The pre-rinse in flow meter mode will occur after the control has sensed that no water has flowed through the control for a period of X hours (can be set through the programming menu). When the control is in this mode, once the X amount of hours have elapsed the control will cycle to the fast rinse position for the pre-set length of minutes and then return to the home or service position.

#### **Down Flow Regeneration**

Water and regenerate flow downward through the media tank.

#### **Up Flow Regeneration**

Water flow is downward and regenerate flow is upward through the media tank. The significance of this is that regeneration will be most effective in those parts of the resin bed which are treated with the freshest regenerate solution. There will tend to be less hardness leakage with up-flow regeneration.

## **Proportional Brining**

The control monitors your softened water usage making only enough brine to regenerate that part of the resin bed that has been exhausted. In this way the amount of salt used relates directly to the amount of softened water used, making it more efficient and cost effective. Proportional brining can only be used with upflow regeneration. The Aqua-Sensor or meter can be used to initiate a regeneration.

## **Dial-A-Softness®**

Dial-A-Softness is a manual adjustment built into the control valve that allows for variable hardness bypass into the softened water. The hard water bypass can be adjusted from 0% to 30%. The Dial-A-Softness also increases the softener capacity in proportion to the percent hard water bypass (less salt used).



## Salt Supply, Usage and Service

Salt is the mineral used to "recharge" your water conditioner. A brine solution is automatically made up in the bottom of the salt storage container, the Cullex® resin beads in the mineral tank are flushed with the brine solution as a step in the recharging process.

Your Culligan Water Conditioner has been carefully designed to get the greatest amount of softening capacity from the salt it uses. Here is some pertinent information about salt usage, types and service.

#### Salt Economizer

This control is set at the time of installation, and determines salt usage according to the water hardness, number of persons in the household, and water usage.

## What Kind of Salt is Best

All Culligan Water Conditioners are designed to use any water conditioner salt of good quality, including rock, pellet, solar, or "evaporated" types.

All rock salt, regardless of source, contains insoluble material which collects at the bottom of the salt storage tank and requires periodic clean-out.

If purified salt products are used, the salt storage compartment will require less frequent clean-out, but you must check more frequently for "bridging."

Regardless of what type of salt is used, we recommend Culligan Brand Salt as suggested by your Culligan Dealer. He or she is the expert and can provide you with the best product for your Culligan Water Conditioner.

#### **Automatic Salt Delivery Service**

Ask your Culligan Dealer for details about salt delivery service. You can have your salt supply replenished on a regular basis. Whether you have automatic delivery service or pick up salt from your Culligan Dealer, you will be getting quality salt packaged according to rigid Culligan specifications. Using Culligan Brand Salt will help assure continued efficiency and trouble-free operation of your water conditioner.

The modem allows for the system to be remotely monitored, detecting problems before they occur, to schedule salt delivery when it is needed and to keep the system software up to date with the latest advances.

NOTICE	Sodium Information: Water softeners using sodium chloride for regeneration add
	sodium to the water. Persons who are on sodium restricted diets should consider
	the added sodium as part of their overall sodium intake.



Following these simple precautions will help assure continued trouble-free service and keep your Culligan Water Conditioner looking like new for years.

- 1. Do not place heavy objects on top of the salt storage tank or timer cover.
- 2. Use only mild soap and warm water when cleaning the exterior of the conditioner. Never use harsh, abrasive cleaning compounds or those which contain acid, such as vinegar, bleach and similar products.
- 3. Important: Protect your water conditioner and the entire drainline from freezing temperatures.



WARNING! DANGER: If your unit should freeze, do not attempt to disassemble it. Call your Culligan Dealer.

- 4. Important: Culligan water softeners are sold for use on potable water only. If at any time the water becomes contaminated, such as during a "boil water" advisory, the operation of the water softener should be discontinued until it is verified that the water is again potable. To do this, turn the blue knob in a clockwise position, then call your Culligan dealer to have your system sanitized before it is placed back into service.
- 5. Should service, adjustment or trouble-shooting information be needed which is not covered in the Use and Care Guide, call your Culligan Dealer.

For parts and service availability please call your local independently operated Culligan dealer. For your nearest Culligan dealer, call (800) 285-5442.

Care and Cleaning of Your Water Conditioner



## Cleaning Out the Salt Storage Tank

A periodic clean-out of the Salt Storage Tank is necessary to keep your Culligan Water Conditioner at peak operating efficiency. Do it at least every two years when the salt supply is low. Follow these step-by-step procedures:

#### **Tools Needed**

- Scoop
- Clean, bucket-size container
- Garden hose
- Household scrub brush or sponge

#### **Procedure**

- 1. Remove the salt storage tank cover and the cap from the brine valve chamber.
- 2. Disconnect the brine line from the brine valve by holding the outer ring of the push fitting; push the tubing in slightly before pulling it out.
- 3. Lift the brine valve out of the brine valve chamber and set aside in an upright position.
- 4. If you'd like to save any clean, dry salt remaining in the tank, remove it and place it in a clean container.
- 5. Using the scoop, dig out and discard as much remaining salt, water and debris as possible.
- 6. Remove the brine valve chamber by removing the screws on either side of the salt tank.
- 7. Remove the salt plate at the bottom of the brine tank.
- 8. Lay the salt tank on its side and direct a brisk stream of water from your garden hose to its inside to rinse out all residue.
- 9. Using a household scrub brush and a mild soapy solution, clean the salt plate. This will complete the tank cleaning.
- 10. Insert the brine valve into the chamber and replace brine valve chamber cap. (Re-insert the brine valve into the chamber, re-insert the brine line fully, and replace brine valve chamber cap.)
- 11. Fill the salt storage tank with 4 to 6 inches of water.
- 12. Fill the tank with salt to within a few inches of the top.
- 13. Replace salt storage tank cover.



A water softener in daily use on a potable water supply generally requires no special attention other than keeping the salt tank filled. Occasionally, however, a unit may require sanitization under one of the following conditions:

- At start-up time.
- After standing idle for a week or more.
- On private supplies, the appearance of off-tastes and odors, particularly if musty or "rotten egg" (caused by harmless sulfate-reducing bacteria).

# NOTE: If the water supply contains iron, regenerate the softener before sanitizing to remove iron from the resin.



CAUTION! Caution! Hazard from toxic fumes! Chlorine bleach and common iron control chemicals may generate toxic fumes when mixed.

If the unit uses any compounds containing sodium hydrosulfite, sodium bisulfite, or any other reducing agent, disconnect the device feeding the chemical(s) and manually regenerate the unit before sanitizing.

Do not use this procedure if the softener salt contains iron control additives.

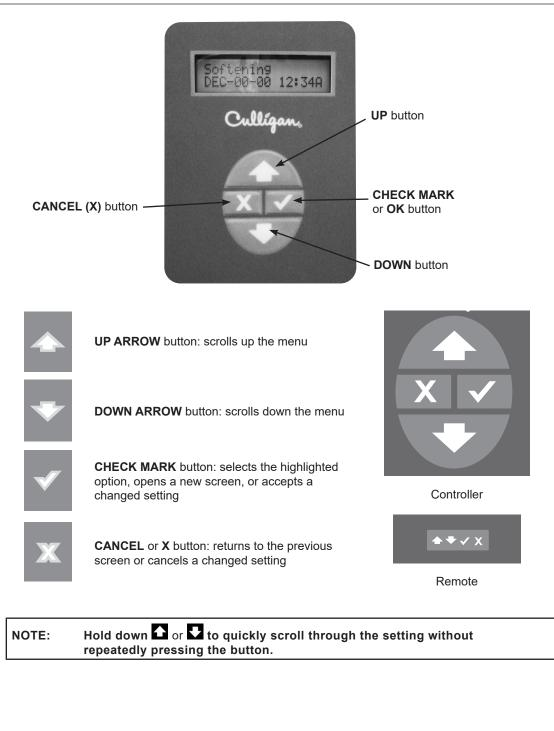
- 1. Remove the brine tank cover.
- Pour directly into the brine chamber 1/3 to 1/2 cup of common household bleach (5.25% sodium hypochlorite) for each cubic foot of resin in the tank.
- 3. Manually start recharge. Allow the unit to complete the recharge cycle automatically.

If tastes and odors return frequently, even after sanitization, a continuous chlorination system may be needed. Send a water sample to a qualified laboratory for bacterial analysis.

## Sanitizing Procedure



Navigating the Menus and Keypad





Follow this procedure to update the date or time.

NOTE: The control must be returned to the HOME screen if settings are changed.

Screen Display	Range	Setting Description
SOFTENING JAN-01-18 12:01P	N/A	<ol> <li>From the HOME screen, press to view the main menu.</li> </ol>
>1) INFORMATION 2) MANUAL MODE	1–6	<ol> <li>The screen displays the main menu.</li> <li>Press Press to select 3)SET DATE/TIME.</li> </ol>
Set Month		
SET MONTH >JAN	Jan– Dec	<ul> <li>The screen displays the month setting.</li> <li>Press or or and then to change the setting.</li> </ul>
Set Day		
SET DAY >1	1–31	<ul> <li>4. The screen displays the day setting.</li> <li>Press ✓ ▲ or ▲ and then ✓ to change the setting.</li> </ul>
Set Year		
SET YEAR >2018	2009– 2030	<ul> <li>5. The screen displays the year setting.</li> <li>Press or or and then to change the setting.</li> </ul>
Set Clock Type		
CLOCK TYPE > 12 HR	12 HR, 24 HR	<ul> <li>6. The screen displays the clock type setting.</li> <li>Press A or A and then A to change the setting.</li> </ul>
Set Hour		
SET HOUR > 12PM	12PM– 11AM, 0–23	<ul> <li>The screen displays the hour setting.</li> <li>Press  or  and then  to change the setting.</li> </ul>
Set Minutes		
SET MINUTES >1	0–59	8. The screen displays the minutes setting. Press ✔ ▲ or ✔ and then ✔ to change the setting.

Set Date and Time



Screen Display	Range	Setting Description
Set Daylight Savings	s Time	
DAYLIGHT SAVING YES	Yes, No	9. The screen displays the Daylight Savings Time setting Press ✔ ▲ or ✔ and then ✔ to change the setting
2)MANUAL MODE >3)SET DATE/TIME		10. The screen displays the main menu. Press X to save the changes and initialize the system.
SOFTENING JAN-01-18 12:01P		11. The screen displays the home screen.
	I	



Information

The following information can be displayed at the control valve or remote display. These settings are read-only. Press 🖸 or 🗹 to scroll through the settings. Press 🖸 to view the previous setting.

Screen Display	Range	Setting Description
SOFTENING JAN-01-18 12:01P	N/A	1. From the <b>HOME</b> screen, press <b>D</b> to view the main menu.
>1) INFORMATION 2) MANUAL MODE	1–6	<ol> <li>The screen displays the main menu.</li> <li>Press to select 1)INFORMATION.</li> </ol>
SALT TANK LEVEL OK	OK, Low	<ol> <li>If a Salt Brine Tank is installed, this screen displays the salt level. The status is OK unless the SBT probe detects and overfilled brine tank or low salt level. If the screen displays LOW a subsequent screen displays</li> <li>APPROX DAYS OF SALT REMAINING. Press to select the next information screen.</li> </ol>
REMAIN CAPACITY 100%	0–100	<ol> <li>The screen displays the softening capacity remaining, displayed as a percentage of the total capacity. During manually initiated regeneration, assume 0 percent remaining capacity. Press to select the next information screen.</li> </ol>
REMAIN CAPACITY 740 GAL	0–no limit	<ol> <li>The screen displays the softening capacity remaining, measured in gallons (liters). Press to see the next information screen.</li> </ol>
CURRENT FLOWRATE 0.0 GPM	0–no limit	<ol> <li>The screen displays the current flow rate, measured in gallons (liters) per minute. Press</li></ol>
TODAY'S USAGE 0 GAL	0–no limit	<ul> <li>The screen displays today's water usage, measured in gallons (liters). Press to see the next information screen.</li> </ul>
AVERAGE DAILY 300 GAL	0–no limit	<ol> <li>The screen displays average water usage for this configuration. Press to see the next information screen.</li> </ol>



Screen Display	Range	Setting Description
NEXT REGEN ON JAN-03	N/A	<ul> <li>9. The screen displays the date of the next regeneration, based on average daily water usage.</li> <li>Press</li></ul>
DEALER ID	N/A	10. This is the local dealer's eight-digit identification number as entered during the First Time Setup.
TOTAL WATER USED 1000 GAL	0–no limit	<ul> <li>11. The screen the total water used for this configuration.</li> <li>Whole numbers are displayed above 100 gallons.</li> <li>Press to see the next information screen.</li> </ul>
EXT FILT CAP REM 20000 GAL	0–no limit	<ol> <li>If an external filter is used, the screen displays the remaining capacity of the filter. When the remaining capacity reaches zero, the system triggers the External Filter Alarm. Press to return to the main menu.</li> </ol>
>1) INFORMATION 2) MANUAL MODE		<ul><li>13. The screen displays the main menu.</li><li>Press X to exit to the home screen.</li></ul>
SOFTENING JAN-01-18 12:01P		14. The screen displays the home screen.



			led for a regeneration. Regenerating is displayed while g are conditions that will call for regeneration:	Regeneration			
<b>U</b>			ecorded the passage of a predetermined number of gallons.				
2. When the Aqua-	When the Aqua-Sensor® Probe senses the hardness in the Cullex Media.						
	At the preset time, when the number of days without a regeneration is equal to the regeneration interval (timeclock backup) setting.						
4. At the preset tim	e, when Rege	n Tor	ite is selected. The screen displays Regen Tonite.				
5. Immediately, whe	en the Regen	Now	is selected. The screen displays Regenerating.				
<ol><li>Immediately, if p of day has been</li></ol>		init ha	as been off for more than three hours and the time				
7. At the preset tim	e based on "D	ay-of	-Week" Regeneration setting.				
Follow either procedure to	o initiate a mar	nual re	egeneration.				
Delayed Regenerati	on						
Screen Display	Range		Setting Description				
SOFTENING JAN-01-18 12:01F	, N/A	1.	From the <b>HOME</b> screen, press and hold for at least three (3)seconds and then release the button.				
REGEN TONITE JAN-01-18 12:01F	Regen Tonite	2.	The screen displays the regeneration status on the first line of the display. The system will regenerate at a scheduled time.				
REGEN OFF JAN-01-18 12:01F	Regen	3.	To cancel a delayed regeneration, press and hold for at least three (3) seconds and then release the button. The screen displays the new status.				
Immediate Regener	ation						
Screen Display	Range		Setting Description				
SOFTENING JAN-01-18 12:01F	N/A	1.	From the <b>HOME</b> screen, press <b>A</b> and hold for at least ten (10) seconds.				
REGEN NOW JAN-01-18 12:01F	Regen Now	2.	The screen displays the regeneration status on the first line of the display. The softener will initiate an immediate regeneration.				
REGENERATING JAN-01-18 12:01F	N/A	3.	The first line of the screen displays <b>REGENERATING</b> .				
				04004070   07/00 00			



## Standard Manual Regeneration

Screen Display	Range		Setting Description
SOFTENING JAN-01-18 12:01P	N/A	1.	From the <b>HOME</b> screen, press <b>I</b> to view the main menu.
1) INFORMATION >2) MANUAL MODE	1–6	2.	The screen displays the main menu. Press <b>Press</b> to select <b>2)MANUAL MODE</b> .
MANUAL MODE >REGEN NOW	Regen Off Regen Now Regen Tonite Bypass	3.	The screen displays the manual regeneration menu. Press and then and the change the setting. <b>REGEN NOW</b> is the default. <b>REGEN OFF</b> specifies the softener will not regenerate. <b>REGEN TONITE</b> specifies that the softener will regenerate that night at 2:00 a.m. (or at the preset regeneration time). The screen displays two status messages: <b>SOFTENING</b> and <b>REGEN TONITE</b> . <b>BYPASS</b> specifies a preset softener bypass time. Press to select the total time the softener is in the bypass state.
MANUAL BYPASS OFF	Off, 30, 60, 90, 120, 180, Manual Bypass	4.	The screen displays the manual bypass duration, in minutes. This specifies the total time the softener is to be in the bypass state. Press ☑ î or ☑ and then ☑ to change the setting.
SOFTENING JAN-01-18 12:01P	N/A	5.	Press X to display the home screen.



The controller display, as well as the Remote Display (if connected), may display the following errors. **Error Codes** 1. When the controller identifies an error, it is programmed to attempt to correct the error without user input. If the problem PROBLEM FOUND persists, the HOME SCREEN displays PROBLEM FOUND. APR-01-18 10:01A Press 🗸 to display the first error present. 2. Press 👽 to display any additional errors present. REPLACE FILTER MEDIA 3. Press 🗸 and 👽 to view action: CLEAR ERRORS, GO TO MENU, or EXIT. If you select CLEAR ERRORS, the controller checks the -->CLEAR ERRORS error status and attempts to clear the error. If the error still exists, the home screen displays PROBLEM FOUND. If the error no longer exists the screen displays SYSTEM OK. 4. Contact your Culligan dealer. -->GO TO MENU



## When and How to Bypass Your Water Conditioner

Normally, all water except outside lines passes through the water softener. There are times when the water softener should be bypassed, using the Cul-Flo-Valv<sup>®</sup> Bypass, or a three-way bypass valve. You should bypass:

- 1. If lines to outside faucets do not bypass the water softener, and you do not want to waste softened water on lawn sprinkling or other outside uses.
- 2. If you are going away on vacation and do not want the unit to recharge.

## **Bypass Valve**

In the back of Culligan water softener is a Cul-Flo-Valv® Bypass valve. To bypass the unit, turn the blue knob clockwise. To return to softened water service, turn the blue knob counter-clockwise.

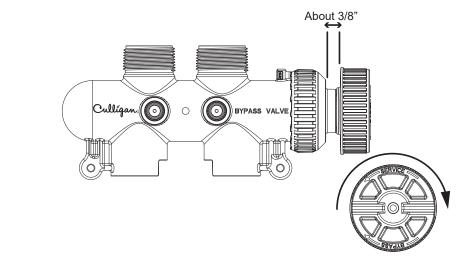
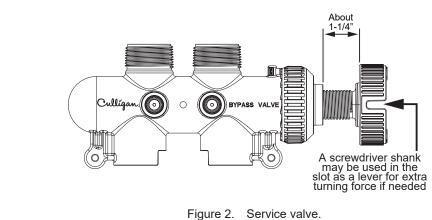


Figure 1. Bypass valve.

## Bypassed

To BYPASS, turn the blue knob clockwise (see directional arrow on end of knob) until the knob stops as shown in <u>Figure 1</u>. DO NOT OVERTIGHTEN!



## Softened Water

To return to SERVICE, turn the blue knob counter-clockwise (see directional arrow on end of knob) until the knob stops as shown in Figure 2. DO NOT OVERTIGHTEN!



If you unexpectedly experience changes in your water, make these simple checks before calling your Culligan dealer. One of the following conditions may be the reason for your interruption of service.

#### Important

If any of the following conditions is found, the water softener should be manually regenerated according to instructions on <u>"Standard Manual Regeneration" on page 24</u> after you have corrected the problem.

#### **Power Supply**

Check your power supply cord. Is it plugged fully into the electric outlet? Be certain that the outlet is not controlled by a wall switch which has been turned off. Plug in the transformer then reset conditioner to the correct time of day.

#### **Blown Fuse**

Check the house fuse or circuit breaker panel. Replace a blown-out fuse or reset an open circuit breaker.

#### **Power Failure**

Any interruption in your power supply or time change—such as daylight savings—will disrupt your softener's regeneration schedule by causing the timer to run off-schedule. Reset the timer to the correct time of day.

#### **Bypass Valves**

Check to see if they are in the proper position. Cul-Flo-Valv<sup>®</sup> Bypass, if used, should be in the "Service" position (see <u>page 26</u>). If hand valves are used, see that inlet and outlet valve are opened and that the bypass valve is closed.

#### **No Water**

If you aren't getting any water flow at all, make sure your water supply is working. Open a tap ahead of the conditioner (outside tap) to see if you have any water pressure. If you have water pressure, check the bypass valve. If it is in the Service position, put it into the bypass and call your Culligan dealer for service.

#### **Increased Usage**

Guests, family additions, new water-using appliances, etc., will result in more water usage and may require additional programming by your local Culligan dealer. Please contact your local Culligan dealer.

Things to Check Before You Call for Service



## Performance Data Sheet

Culligan High Efficiency 9" Water Softener with Soft-Minder<sup>®</sup> Meter Culligan knows the more informed you are about your water treatment systems, the more confident you will be about its performance. It's because of this and more than seventy years of commitment to customer satisfaction that Culligan is providing this Performance Data Sheet to its customers.

NOTICE Read this Performance Data Sheet and compare the capabilities of this unit with your actual water treatment needs. It is recommended that before purchasing a water treatment unit, you have your water supply tested to determine your actual water treatment needs.

Manufacturer: Culligan International Company 9399 W. Higgins Rd., Suite 1100, Rosemont, IL 60018 USA (847) 430-2800 www.culligan.com

Product: Culligan High Efficiency 9" Water Softener with Soft-Minder® Meter

#### **Testing Conditions & Results:**

Flow Rate: Pressure:	9.0 gpm @ 12 psi 30–40 psi (2.1–2.8 kg/cm2)	Capacity:	17,854 grains @ 4.0 lb. salt 27,108 grains @ 8.0 lb. salt
Acidity:	Non-Corrosive		31,736 grains @ 12.0 lb. salt
Temperature: Efficiency Rated Dosage <sup>+</sup> :	68°F (20°C) 4,463 gr/lb	pH:	7.6

#### Softener Specifications:

Service Flow Rate: 9.0 gpmPressure Drop at Max. Flow Rate: 12 psiOperating Temp. Range: 33–120°F (0–49°C)Max. Drain Flow Rate: 2.5 gpmWorking Press. Range: 20–125 psi (1.4–8.5 kg/cm²)Oper. Press. Range (Canada): 20–90 psi (1.4–6.3 kg/cm²)

Name of Substance	USEPA Max. Contaminant Level	рН	Flow Rate	Pressure
Barium	2.0 mg/L	7.5 + 0.5	9.0 gpm	12 (psig)
Radium 226/228	5 pCi/L	7.5 + 0.5	9.0 gpm	12 (psig)

This system is certified for barium and radium 226/228 reduction based on hardness reduction. It is recommended you test your water every 6 months to ensure the system is performing properly and that hardness, and therefore barium and radium 226/228, are being reduced.

The Culligan High Efficiency Series 9" Water Softeners with Soft-Minder® Meter are tested and certified by WQA against NSF/ANSI Standard 372, CSA B483.1, NSF/ANSI Standard 44 for the effective reduction of hardness (calcium and magnesium), barium, and radium 226/228, as verified and substantiated by test data. To maintain product certification and ensure uniform performance, the product is retested on a consistent basis.



The Culligan High Efficiency 9" Water Softeners with Soft-Minder® Meter are registered under California Water Treatment Device Registration Number 2044a. The Culligan High Efficiency 9" Water Softeners with Soft-Minder® Meter are registered under Iowa Water Treatment Device Registration Number 20607.

An efficiency rated water softener is a DIR softener which also complies with specific performance specifications intended to minimize the amount of regenerant brine and water used in its operation. Efficiency rated water softeners shall have a rated salt efficiency of not less than 3350 grains of total hardness exchange per pound of salt (based on NaCl equivalency) (477 grams of total hardness exchange per kilogram of salt), and shall not deliver more salt than its listed rating. The efficiency is measured by a laboratory test described in NSF/ANSI 44. The test represents the maximum possible efficiency the system can achieve. Operational efficiency is the actual efficiency achieved after the system has been installed. It is typically less than the efficiency due to individual application factors including water hardness, water usage, and other contaminants that reduce the softener's capacity.

Refer to the Specifications, Familiarization and Warranty section of this Owner's Guide (P/N 01021076) for more specific product information. To avoid contamination from improper handling and installation, your system should only be installed and serviced by your Culligan dealer. Performance will vary based on local water conditions. The substances reduced by this system are not necessarily in your water.

Culligan water softeners are designed to work with any salt of good quality, although it is recommended that you ask your local Culligan dealer for his suggestion on the best type and grade of salt to use in this softener.

NOTICE This softener is not intended to be used for treating water that is microbiologically unsafe or of unknown quality without adequate disinfection before or after the system.

<sup>†</sup>The efficiency rated dosage is only valid at the 4lb. salt dosage and maximum service flow rate for 9" models.



Culligan knows the more informed you are about your water treatment systems, the more confident you will be about its performance. It's because of this and more than seventy years of commitment to customer satisfaction that Culligan is providing this Performance Data Sheet to its customers.

	Read this Performance Data Sheet and compare the capabilities of this unit with your actual water treatment needs. It is recommended that before purchasing a water treatment unit, you have your water supply tested to determine your actual water treatment needs.						
Manufacturer: Culligan International Company 9399 W. Higgins Rd., Suite 1100, Rosemont, IL 60018 USA (847) 430-2800 www.culligan.com							
Product: Culliga	Product: Culligan High Efficiency 9" Water Softener with Aqua-Sensor® Sensing Device						
Testing Cor	ndition	s & Results:					
Flow Rate: Pressure:		9.0 gpm @ 12 psi 30–40 psi (2.1–2.8 kg/cm2)			17,854 grains @ 4.0 I 27,108 grains @ 8.0 I		
Acidity: Temperature: Efficiency Rated		Non-Corrosive 68°F (20°C) 4,463 gr/lb			31,736 grains @ 12.0 7.6	lb. salt	
Softener Sp	pecifica	tions:					
Service Flow Rate: 9.0 gpmPressure Drop at Max. Flow Rate: 12 psiOperating Temp. Range: 33–120°F (0–49°C)Max. Drain Flow Rate: 2.5 gpmWorking Press. Range: 20–125 psi (1.4–8.5 kg/cm²)Oper. Press. Range (Canada): 20–90 psi (1.4–6.3 kg/cm²)							
Name of Sub	stance	USEPA Max. Contamina	nt Level	pН	Flow Rate	Pressure	

Radium 226/2285 pCi/L7.5 + 0.59.0 gpm12 (psig)This system is certified for barium and radium 226/228 reduction based on hardness reduction. It is recommended<br/>you test your water every 6 months to ensure the system is performing properly and that hardness, and therefore

7.5 + 0.5

9.0 gpm

barium and radium 226/228, are being reduced. The Culligan High Efficiency 9" Water Softeners with Aqua-Sensor® Sensing Device are tested and certified by WQA against NSF/ANSI Standard 372, CSA B483.1, NSF/ANSI Standard 44 for the effective reduction of hardness (calcium and magnesium), barium, and radium 226/228, as verified and substantiated by test data. To maintain product certification and ensure uniform performance, the product is retested on a consistent basis.

2.0 mg/L

Barium



12 (psig)

The Culligan High Efficiency 9" Water Softeners with Aqua-Sensor® Sensing Device are registered under California Water Treatment Device Registration Number 2044b. The Culligan High Efficiency 9" Water Softeners with Aqua-Sensor® Sensing Device are registered under Iowa Water Treatment Device Registration Number 20607.

An efficiency rated water softener is a DIR softener which also complies with specific performance specifications intended to minimize the amount of regenerant brine and water used in its operation. Efficiency rated water softeners shall have a rated salt efficiency of not less than 3350 grains of total hardness exchange per pound of salt (based on NaCl equivalency) (477 grams of total hardness exchange per kilogram of salt), and shall not deliver more salt than its listed rating. The efficiency is measured by a laboratory test described in NSF/ANSI 44. The test represents the maximum possible efficiency the system can achieve. Operational efficiency is the actual efficiency achieved after the system has been installed. It is typically less than the efficiency due to individual application factors including water hardness, water usage, and other contaminants that reduce the softener's capacity.

Refer to the Specifications, Familiarization and Warranty section of this Owner's Guide (P/N 01021076) for more specific product information. To avoid contamination from improper handling and installation, your system should only be installed and serviced by your Culligan dealer. Performance will vary based on local water conditions. The substances reduced by this system are not necessarily in your water.

Culligan water softeners are designed to work with any salt of good quality, although it is recommended that you ask your local Culligan dealer for his suggestion on the best type and grade of salt to use in this softener.

NOTICE This softener is not intended to be used for treating water that is microbiologically unsafe or of unknown quality without adequate disinfection before or after the system.

<sup>†</sup>The efficiency rated dosage is only valid at the 4lb. salt dosage and maximum service flow rate for 9" models.

Culligan High Efficiency 9" Water Softener

Performance

**Data Sheet** 

with Aqua-Sensor<sup>®</sup> Sensing Device



## Performance **Data Sheet**

Culligan High Efficiency 10" Water Softener with Soft-Minder<sup>®</sup> Meter

Culligan knows the more informed you are about your water treatment systems, the more confident you will be about its performance. It's because of this and more than seventy years of commitment to customer satisfaction that Culligan is providing this Performance Data Sheet to its customers.

NOTICE Read this Performance Data Sheet and compare the capabilities of this unit with your actual water treatment needs. It is recommended that before purchasing a water treatment unit, you have your water supply tested to determine your actual water treatment needs.

Culligan International Company Manufacturer: 9399 W. Higgins Rd., Suite 1100, Rosemont, IL 60018 USA (847) 430-2800 www.culligan.com

Product: Culligan High Efficiency 10" Water Softener with Soft-Minder® Meter

#### **Testing Conditions & Results:**

Flow Rate:	9.4 gpm @ 12 psi	Capacity:	26,781 grains @ 6.0 lb. salt
Pressure:	30–40 psi (2.1–2.8 kg/cm2)		40,662 grains @ 12.0 lb. salt
Acidity:	Non-Corrosive		47,604 grains @ 18.0 lb. salt
Temperature:	68°F (20°C)	pH:	7.6
Efficiency Rated Dosage <sup>†</sup>	: 4,463 gr/lb		

#### **Softener Specifications:**

Service Flow Rate: 9.4 gpm Pressure Drop at Max. Flow Rate: 12 psi Operating Temp. Range: 33-120°F (0-49°C) Working Press. Range: 20-125 psi (1.4-8.5 kg/cm<sup>2</sup>)

Max. Drain Flow Rate: 2.5 gpm Oper. Press. Range (Canada): 20-90 psi (1.4-6.3 kg/cm<sup>2</sup>)

Name of Substance	USEPA Max. Contaminant Level	рН	Flow Rate	Pressure
Barium	2.0 mg/L	7.5 + 0.5	9.4 gpm	12 (psig)
Radium 226/228	5 pCi/L	7.5 + 0.5	9.4 gpm	12 (psig)

This system is certified for barium and radium 226/228 reduction based on hardness reduction. It is recommended you test your water every 6 months to ensure the system is performing properly and that hardness, and therefore barium and radium 226/228, are being reduced.

The Culligan High Efficiency Series 10" Water Softeners with Soft-Minder® Meter are tested and certified by WQA against NSF/ANSI Standard 372, CSA B483.1, NSF/ANSI Standard 44 for the effective reduction of hardness (calcium and magnesium), barium, and radium 226/228, as verified and substantiated by test data. To maintain product certification and ensure uniform performance, the product is retested on a consistent basis.



The Culligan High Efficiency 10" Water Softeners with Soft-Minder® Meter are registered under California Water Treatment Device Registration Number 2043b. The Culligan High Efficiency 10" Water Softeners with Soft-Minder® Meter are registered under Iowa Water Treatment Device Registration Number 20608.

An efficiency rated water softener is a DIR softener which also complies with specific performance specifications intended to minimize the amount of regenerant brine and water used in its operation. Efficiency rated water softeners shall have a rated salt efficiency of not less than 3350 grains of total hardness exchange per pound of salt (based on NaCl equivalency) (477 grams of total hardness exchange per kilogram of salt), and shall not deliver more salt than its listed rating. The efficiency is measured by a laboratory test described in NSF/ANSI 44. The test represents the maximum possible efficiency the system can achieve. Operational efficiency is the actual efficiency achieved after the system has been installed. It is typically less than the efficiency due to individual application factors including water hardness, water usage, and other contaminants that reduce the softener's capacity.

Refer to the Specifications, Familiarization and Warranty section of this Owner's Guide (P/N 01021076) for more specific product information. To avoid contamination from improper handling and installation, your system should only be installed and serviced by your Culligan dealer. Performance will vary based on local water conditions. The substances reduced by this system are not necessarily in your water.

Culligan water softeners are designed to work with any salt of good quality, although it is recommended that you ask your local Culligan dealer for his suggestion on the best type and grade of salt to use in this softener.

NOTICE This softener is not intended to be used for treating water that is microbiologically unsafe or of unknown quality without adequate disinfection before or after the system.

<sup>†</sup>The efficiency rated dosage is only valid at the 6 lb. salt dosage and maximum service flow rate for 10" models.



Culligan knows the more informed you are about your water treatment systems, the more confident you will be about its performance. It's because of this and more than seventy years of commitment to customer satisfaction that Culligan is providing this Performance Data Sheet to its customers.

NOTICE Read this Performance Data Sheet and compare the capabilities of this unit with your actual water treatment needs. It is recommended that before purchasing a water treatment unit, you have your water supply tested to determine your actual water treatment needs.

Manufacturer: Culligan International Company 9399 W. Higgins Rd., Suite 1100, Rosemont, IL 60018 USA (847) 430-2800 www.culligan.com

Product: Culligan High Efficiency 10" Water Softener with Agua-Sensor® Sensing Device

#### **Testing Conditions & Results:**

Flow Rate:	9.4 gpm @ 12 psi	Capacity:	26,781 grains @ 6.0 lb. salt
Pressure:	30–40 psi (2.1–2.8 kg/cm2)		40,662 grains @ 12.0 lb. salt
Acidity:	Non-Corrosive		47,604 grains @ 18.0 lb. salt
Temperature:	68°F (20°C)	pH:	7.6
Efficiency Rated Dosage <sup>†</sup>	: 4,463 gr/lb		

#### Softener Specifications:

 Service Flow Rate: 9.4 gpm
 Pressure Drop at Max. Flow Rate: 12 psi

 Operating Temp. Range: 33–120°F (0–49°C)
 Max. Drain Flow Rate: 2.5 gpm

 Working Press. Range: 20–125 psi (1.4–8.5 kg/cm²)
 Oper. Press. Range (Canada): 20–90 psi (1.4–6.3 kg/cm²)

Name of Substance	USEPA Max. Contaminant Level	рН	Flow Rate	Pressure
Barium	2.0 mg/L	7.5 + 0.5	9.4 gpm	12 (psig)
Radium 226/228	5 pCi/L	7.5 + 0.5	9.4 gpm	12 (psig)

This system is certified for barium and radium 226/228 reduction based on hardness reduction. It is recommended you test your water every 6 months to ensure the system is performing properly and that hardness, and therefore barium and radium 226/228, are being reduced.

The Culligan High Efficiency 10" Water Softeners with Aqua-Sensor® Sensing Device are tested and certified by WQA against NSF/ANSI Standard 372, CSA B483.1, NSF/ANSI Standard 44 for the effective reduction of hardness (calcium and magnesium), barium, and radium 226/228, as verified and substantiated by test data. To maintain product certification and ensure uniform performance, the product is retested on a consistent basis.



The Culligan High Efficiency 10" Water Softeners with Aqua-Sensor® Sensing Device are registered under California Water Treatment Device Registration Number 2043a. The Culligan High Efficiency 10" Water Softeners with Aqua-Sensor® Sensing Device are registered under Iowa Water Treatment Device Registration Number 20608.

An efficiency rated water softener is a DIR softener which also complies with specific performance specifications intended to minimize the amount of regenerant brine and water used in its operation. Efficiency rated water softeners shall have a rated salt efficiency of not less than 3350 grains of total hardness exchange per pound of salt (based on NaCl equivalency) (477 grams of total hardness exchange per kilogram of salt), and shall not deliver more salt than its listed rating. The efficiency is measured by a laboratory test described in NSF/ANSI 44. The test represents the maximum possible efficiency the system can achieve. Operational efficiency is the actual efficiency achieved after the system has been installed. It is typically less than the efficiency due to individual application factors including water hardness, water usage, and other contaminants that reduce the softener's capacity.

Refer to the Specifications, Familiarization and Warranty section of this Owner's Guide (P/N 01021076) for more specific product information. To avoid contamination from improper handling and installation, your system should only be installed and serviced by your Culligan dealer. Performance will vary based on local water conditions. The substances reduced by this system are not necessarily in your water.

Culligan water softeners are designed to work with any salt of good quality, although it is recommended that you ask your local Culligan dealer for his suggestion on the best type and grade of salt to use in this softener.

NOTICE This softener is not intended to be used for treating water that is microbiologically unsafe or of unknown quality without adequate disinfection before or after the system.

<sup>†</sup>The efficiency rated dosage is only valid at the 6lb. salt dosage and maximum service flow rate for 10" models.

# Performance Data Sheet

Culligan High Efficiency 10" Water Softener with Aqua-Sensor<sup>®</sup> Sensing Device



## Performance Data Sheet

Culligan High Efficiency 12" Water Softener with Soft-Minder<sup>®</sup> Meter Culligan knows the more informed you are about your water treatment systems, the more confident you will be about its performance. It's because of this and more than seventy years of commitment to customer satisfaction that Culligan is providing this Performance Data Sheet to its customers.

NOTICE Read this Performance Data Sheet and compare the capabilities of this unit with your actual water treatment needs. It is recommended that before purchasing a water treatment unit, you have your water supply tested to determine your actual water treatment needs.

Manufacturer: Culligan International Company 9399 W. Higgins Rd., Suite 1100, Rosemont, IL 60018 USA (847) 430-2800 www.culligan.com

Product: Culligan High Efficiency 12" Water Softener with Soft-Minder® Meter

#### **Testing Conditions & Results:**

Flow Rate:	10.0 gpm @ 11 psi	Capacity:	31,352 grains @ 7.0 lb. salt
Pressure:	30–40 psi (2.1–2.8 kg/cm2)		48,458 grains @ 16.0 lb. salt
Acidity:	Non-Corrosive		59,267 grains @ 24.0 lb. salt
Temperature:	68°F (20°C)	pH:	7.6
Efficiency Rated Dosage	t: 4,479 gr/lb		

#### Softener Specifications:

Service Flow Rate: 10.0 gpm Operating Temp. Range: 33–120°F (0–49°C) Working Press. Range: 20–125 psi (1.4–8.5 kg/cm<sup>2</sup>) Pressure Drop at Max. Flow Rate: 11 psi (71 kPa) Max. Drain Flow Rate: 4.0 gpm Oper. Press. Range (Canada): 20–90 psi (1.4–6.3 kg/cm<sup>2</sup>)

Name of Substance	USEPA Max. Contaminant Level	рН	Flow Rate	Pressure
Barium	2.0 mg/L	7.5 + 0.5	10.0 gpm	11 (psig)
Radium 226/228	5 pCi/L	7.5 + 0.5	10.0 gpm	11 (psig)

This system is certified for barium and radium 226/228 reduction based on hardness reduction. It is recommended you test your water every 6 months to ensure the system is performing properly and that hardness, and therefore barium and radium 226/228, are being reduced.

The Culligan High Efficiency Series 12" Water Softeners with Soft-Minder® Meter are tested and certified by WQA against NSF/ANSI Standard 372, CSA B483.1, NSF/ANSI Standard 44 for the effective reduction of hardness (calcium and magnesium), barium, and radium 226/228, as verified and substantiated by test data. To maintain product certification and ensure uniform performance, the product is retested on a consistent basis.



The Culligan High Efficiency 12" Water Softeners with Soft-Minder® Meter are registered under California Water Treatment Device Registration Number 2046b. The Culligan High Efficiency 12" Water Softeners with Soft-Minder® Meter are registered under Iowa Water Treatment Device Registration Number 20609.

An efficiency rated water softener is a DIR softener which also complies with specific performance specifications intended to minimize the amount of regenerant brine and water used in its operation. Efficiency rated water softeners shall have a rated salt efficiency of not less than 3350 grains of total hardness exchange per pound of salt (based on NaCl equivalency) (477 grams of total hardness exchange per kilogram of salt), and shall not deliver more salt than its listed rating. The efficiency is measured by a laboratory test described in NSF/ANSI 44. The test represents the maximum possible efficiency the system can achieve. Operational efficiency is the actual efficiency achieved after the system has been installed. It is typically less than the efficiency due to individual application factors including water hardness, water usage, and other contaminants that reduce the softener's capacity.

Refer to the Specifications, Familiarization and Warranty section of this Owner's Guide (P/N 01021076) for more specific product information. To avoid contamination from improper handling and installation, your system should only be installed and serviced by your Culligan dealer. Performance will vary based on local water conditions. The substances reduced by this system are not necessarily in your water.

Culligan water softeners are designed to work with any salt of good quality, although it is recommended that you ask your local Culligan dealer for his suggestion on the best type and grade of salt to use in this softener.

NOTICE This softener is not intended to be used for treating water that is microbiologically unsafe or of unknown quality without adequate disinfection before or after the system.

<sup>†</sup>The efficiency rated dosage is only valid at the 8 lb. salt dosage and maximum service flow rate for 12" models.



Performance

**Culligan High** 

Efficiency 12" Water Softener

**Data Sheet** 

Culligan knows the more informed you are about your water treatment systems, the more confident you will be about its performance. It's because of this and more than seventy years of commitment to customer satisfaction that Culligan is providing this Performance Data Sheet to its customers.

NOTICE Read this Performance Data Sheet and compare the capabilities of this unit with your actual water treatment needs. It is recommended that before purchasing a water treatment unit, you have your water supply tested to determine your actual water treatment needs.

Manufacturer:	Culligan International Company 9399 W. Higgins Rd., Suite 1100, Rosemont, IL 60018 USA
	(847) 430-2800
	www.culligan.com

Product: Culligan High Efficiency 12" Water Softener with Aqua-Sensor® Sensing Device

#### **Testing Conditions & Results:**

Flow Rate:	10.0 gpm @ 11 psi	Capacity:	31,352 grains
Pressure:	30–40 psi (2.1–2.8 kg/cm2)		48,458 grains
Acidity:	Non-Corrosive		59,267 grains
Temperature:	68°F (20°C)	pH:	7.6
Efficiency Rated Dosage <sup>†</sup>	4,479 gr/lb		

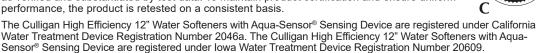
#### **Softener Specifications:**

Service Flow Rate: 10.0 gpm Operating Temp. Range: 33–120°F (0–49°C) Working Press. Range: 20–125 psi (1.4–8.5 kg/cm<sup>2</sup>) Pressure Drop at Max. Flow Rate: 11 psi (71 kPa) Max. Drain Flow Rate: 4.0 gpm Oper. Press. Range (Canada): 20–90 psi (1.4–6.3 kg/cm<sup>2</sup>)

Name of Substance USEPA Max. Contaminant Level		рН	Flow Rate	Pressure
Barium	2.0 mg/L	7.5 + 0.5	10.0 gpm	11 (psig)
Radium 226/228	5 pCi/L	7.5 + 0.5	10.0 gpm	11 (psig)

This system is certified for barium and radium 226/228 reduction based on hardness reduction. It is recommended you test your water every 6 months to ensure the system is performing properly and that hardness, and therefore barium and radium 226/228, are being reduced.

The Culligan High Efficiency 12" Water Softeners with Aqua-Sensor® Sensing Device are tested and certified by WQA against NSF/ANSI Standard 372, CSA B483.1, NSF/ANSI Standard 44 for the effective reduction of hardness (calcium and magnesium), barium, and radium 226/228, as verified and substantiated by test data. To maintain product certification and ensure uniform performance, the product is retested on a consistent basis.



An efficiency rated water softener is a DIR softener which also complies with specific performance specifications intended to minimize the amount of regenerant brine and water used in its operation. Efficiency rated water softeners shall have a rated salt efficiency of not less than 3350 grains of total hardness exchange per pound of salt (based on NaCl equivalency) (477 grams of total hardness exchange per kilogram of salt), and shall not deliver more salt than its listed rating. The efficiency is measured by a laboratory test described in NSF/ANSI 44. The test represents the maximum possible efficiency the system can achieve. Operational efficiency is the actual efficiency achieved after the system has been installed. It is typically less than the efficiency due to individual application factors including water hardness, water usage, and other contaminants that reduce the softener's capacity.

Refer to the Specifications, Familiarization and Warranty section of this Owner's Guide (P/N 01021076) for more specific product information. To avoid contamination from improper handling and installation, your system should only be installed and serviced by your Culligan dealer. Performance will vary based on local water conditions. The substances reduced by this system are not necessarily in your water.

Culligan water softeners are designed to work with any salt of good quality, although it is recommended that you ask your local Culligan dealer for his suggestion on the best type and grade of salt to use in this softener.

NOTICE This softener is not intended to be used for treating water that is microbiologically unsafe or of unknown quality without adequate disinfection before or after the system.

<sup>†</sup>The efficiency rated dosage is only valid at the 8 lb. salt dosage and maximum service flow rate for 12" models.





@ 7.0 lb. salt
@ 16.0 lb. salt
@ 24.0 lb. salt



## Performance Data Sheet

Culligan High Efficiency 14" Water Softener with Soft-Minder<sup>®</sup> Meter Culligan knows the more informed you are about your water treatment systems, the more confident you will be about its performance. It's because of this and more than seventy years of commitment to customer satisfaction that Culligan is providing this Performance Data Sheet to its customers.

NOTICE Read this Performance Data Sheet and compare the capabilities of this unit with your actual water treatment needs. It is recommended that before purchasing a water treatment unit, you have your water supply tested to determine your actual water treatment needs.

Manufacturer: Culligan International Company 9399 W. Higgins Rd., Suite 1100, Rosemont, IL 60018 USA (847) 430-2800 www.culligan.com Product: Culligan High Efficiency 14" Water Softener with Soft-Minder<sup>®</sup> Meter

#### Testing Conditions & Results:

i ootiing oo			
Flow Rate:	10.6 gpm @ 11 psi	Capacity:	42,548 grains @ 10.5 lb. salt
Pressure:	30–40 psi (2.1–2.8 kg/cm2)		67,146 grains @ 24.0 lb. salt
Acidity:	Non-Corrosive		87,987 grains @ 36.0 lb. salt
Temperature:	68°F (20°C)	pH:	7.6
Efficiency Rate	d Dosage†: 4,052 gr/lb		

#### Softener Specifications:

Service Flow Rate: 10.6 gpm Operating Temp. Range: 33–120°F (0–49°C) Working Press. Range: 20–125 psi (1.4–8.5 kg/cm<sup>2</sup>) Pressure Drop at Max. Flow Rate: 11 psi Max. Drain Flow Rate: 5.3 gpm

ge: 20–125 psi (1.4–8.5 kg/cm<sup>2</sup>) Oper. Press. Range (Canada): 20–90 psi (1.4–6.3 kg/cm<sup>2</sup>)

Name of Substance USEPA Max. Contaminant Level		рН	Flow Rate	Pressure
Barium	2.0 mg/L	7.5 + 0.5	10.6 gpm	11 (psig)
Radium 226/228	5 pCi/L	7.5 + 0.5	10.6 gpm	11 (psig)

This system is certified for barium and radium 226/228 reduction based on hardness reduction. It is recommended you test your water every 6 months to ensure the system is performing properly and that hardness, and therefore barium and radium 226/228, are being reduced.

The Culligan High Efficiency Series 14" Water Softeners with Soft-Minder® Meter are tested and certified by WQA against NSF/ANSI Standard 372, CSA B483.1, NSF/ANSI Standard 44 for the effective reduction of hardness (calcium and magnesium), barium, and radium 226/228, as verified and substantiated by test data. To maintain product certification and ensure uniform performance, the product is retested on a consistent basis.



The Culligan High Efficiency 14" Water Softeners with Soft-Minder® Meter are registered under California Water Treatment Device Registration Number 2045b. The Culligan High Efficiency 14" Water Softeners with Soft-Minder® Meter are registered under Iowa Water Treatment Device Registration Number 20610.

An efficiency rated water softener is a DIR softener which also complies with specific performance specifications intended to minimize the amount of regenerant brine and water used in its operation. Efficiency rated water softeners shall have a rated salt efficiency of not less than 3350 grains of total hardness exchange per pound of salt (based on NaCl equivalency) (477 grams of total hardness exchange per kilogram of salt), and shall not deliver more salt than its listed rating. The efficiency is measured by a laboratory test described in NSF/ANSI 44. The test represents the maximum possible efficiency the system can achieve. Operational efficiency is the actual efficiency achieved after the system has been installed. It is typically less than the efficiency due to individual application factors including water hardness, water usage, and other contaminants that reduce the softener's capacity.

Refer to the Specifications, Familiarization and Warranty section of this Owner's Guide (P/N 01021076) for more specific product information. To avoid contamination from improper handling and installation, your system should only be installed and serviced by your Culligan dealer. Performance will vary based on local water conditions. The substances reduced by this system are not necessarily in your water.

Culligan water softeners are designed to work with any salt of good quality, although it is recommended that you ask your local Culligan dealer for his suggestion on the best type and grade of salt to use in this softener.

NOTICE This softener is not intended to be used for treating water that is microbiologically unsafe or of unknown quality without adequate disinfection before or after the system.

<sup>†</sup>The efficiency rated dosage is only valid at the 12 lb. salt dosage and maximum service flow rate for 14" models.



Culligan knows the more informed you are about your water treatment systems, the more confident you will be about its performance. It's because of this and more than seventy years of commitment to customer satisfaction that Culligan is providing this Performance Data Sheet to its customers.

NOTICE	water treatn	erformance Data Sheet and nent needs. It is recommen our water supply tested to c	ded that bef	ore purcha	sing a water treat	ment unit,	
Manufacturer: Product: Cullig	9399 W. (847) 430 <u>www.cull</u>	International Company Higgins Rd., Suite 1100, Ros D-2800 igan.com ency 14" Water Softener with	,		Device		Se
Testing Co Flow Rate: Pressure: Acidity: Temperature: Efficiency Rated	10 30 No 68	0.6 gpm @ 11 psi 0–40 psi (2.1–2.8 kg/cm2) on-Corrosive 9°F (20°C)	Ca pH	6	2,548 grains @ 10 7,146 grains @ 24 7,987 grains @ 36 .6	I.0 lb. salt	
	ate: 10.6 gpm . Range: 33–		Max. Drai	n Flow Rate	k. Flow Rate: 11 ps :: 5.3 gpm Canada): 20–90 psi		
Name of S	ubstance	USEPA Max. Contamir	nant Level	рН	Flow Rate	Pressure	
Bariu	um	2.0 mg/L		7.5 + 0.5	10.6 gpm	11 (psig)	
Radium 2	26/228	5 pCi/L		7.5 + 0.5	10.6 gpm	11 (psig)	

This system is certified for barium and radium 226/228 reduction based on hardness reduction. It is recommended you test your water every 6 months to ensure the system is performing properly and that hardness, and therefore barium and radium 226/228, are being reduced.

The Culligan High Efficiency 14" Water Softeners with Aqua-Sensor® Sensing Device are tested and certified by WQA against NSF/ANSI Standard 372, CSA B483.1, NSF/ANSI Standard 44 for the effective reduction of hardness (calcium and magnesium), barium, and radium 226/228, as verified and substantiated by test data. To maintain product certification and ensure uniform performance, the product is retested on a consistent basis.



The Culligan High Efficiency 14" Water Softeners with Aqua-Sensor® Sensing Device are registered under California Water Treatment Device Registration Number 2045a. The Culligan High Efficiency 14" Water Softeners with Aqua-Sensor® Sensing Device are registered under Iowa Water Treatment Device Registration Number 20610.

An efficiency rated water softener is a DIR softener which also complies with specific performance specifications intended to minimize the amount of regenerant brine and water used in its operation. Efficiency rated water softeners shall have a rated salt efficiency of not less than 3350 grains of total hardness exchange per pound of salt (based on NaCl equivalency) (477 grams of total hardness exchange per kilogram of salt), and shall not deliver more salt than its listed rating. The efficiency is measured by a laboratory test described in NSF/ANSI 44. The test represents the maximum possible efficiency the system can achieve. Operational efficiency is the actual efficiency achieved after the system has been installed. It is typically less than the efficiency due to individual application factors including water hardness, water usage, and other contaminants that reduce the softener's capacity.

Refer to the Specifications, Familiarization and Warranty section of this Owner's Guide (P/N 01021076) for more specific product information. To avoid contamination from improper handling and installation, your system should only be installed and serviced by your Culligan dealer. Performance will vary based on local water conditions. The substances reduced by this system are not necessarily in your water.

Culligan water softeners are designed to work with any salt of good quality, although it is recommended that you ask your local Culligan dealer for his suggestion on the best type and grade of salt to use in this softener.

NOTICE This softener is not intended to be used for treating water that is microbiologically unsafe or of unknown quality without adequate disinfection before or after the system.

†The efficiency rated dosage is only valid at the 12lb. salt dosage and maximum service flow rate for 14" models.



Performance

**Data Sheet** 



## Performance Data Sheet

Culligan High Efficiency 9" Upflow Water Softener with Soft-Minder<sup>®</sup> Meter Culligan knows the more informed you are about your water treatment systems, the more confident you will be about its performance. It's because of this and more than seventy years of commitment to customer satisfaction that Culligan is providing this Performance Data Sheet to its customers.

NOTICE Read this Performance Data Sheet and compare the capabilities of this unit with your actual water treatment needs. It is recommended that before purchasing a water treatment unit, you have your water supply tested to determine your actual water treatment needs.

Manufacturer: Culligan International Company 9399 W. Higgins Rd., Suite 1100, Rosemont, IL 60018 USA (847) 430-2800 www.culligan.com

Product: Culligan High Efficiency 9" Upflow Water Softener with Soft-Minder® Meter

#### **Testing Conditions & Results:**

Flow Rate:	9.0 gpm @ 11 psi	Capacity:	9,792 grains @ 2.0 lb. salt
Pressure:	30–40 psi (2.1–2.8 kg/cm2)		17,366 grains @ 4.0 lb. salt
Acidity:	Non-Corrosive		27,306 grains @ 8.0 lb. salt
Temperature:	68°F (20°C)	pH:	7.6
Efficiency Rated Dosage <sup>†</sup> :	4,896 gr/lb		

#### Softener Specifications:

Service Flow Rate: 9.0 gpmPressureOperating Temp. Range: 33–120°F (0–49°C)Max. DraiWorking Press. Range: 20–125 psi (1.4–8.5 kg/cm²)Oper. Pre

Pressure Drop at Max. Flow Rate: 11 psi Max. Drain Flow Rate: 2.2 gpm Oper. Press. Range (Canada): 20–90 psi (1.4–6.3 kg/cm<sup>2</sup>)

Name of Substance USEPA Max. Contaminant Level		рН	Flow Rate	Pressure
Barium	2.0 mg/L	7.5 + 0.5	9.0 gpm	11 (psig)
Radium 226/228	5 pCi/L	7.5 + 0.5	9.0 gpm	11 (psig)

This system is certified for barium and radium 226/228 reduction based on hardness reduction. It is recommended you test your water every six months to ensure the system is performing properly and that hardness, and therefore barium and radium 226/228, are being reduced.

The Culligan High Efficiency Series 9" Upflow Water Softeners with Soft-Minder® Meter are tested and certified by WQA against NSF/ANSI Standard 372, CSA B483.1, NSF/ANSI Standard 44 for the effective reduction of hardness (calcium and magnesium), barium, and radium 226/228, as verified and substantiated by test data. To maintain product certification and ensure uniform performance, the product is retested on a consistent basis.



The Culligan High Efficiency 9" Upflow Water Softeners with Soft-Minder Meter® are registered under California Water Treatment Device Registration Number 2044c. The Culligan High Efficiency 9" Upflow Water Softeners with Soft-Minder Meter® are registered under Iowa Water Treatment Device Registration Number 20607.

An efficiency rated water softener is a DIR softener which also complies with specific performance specifications intended to minimize the amount of regenerant brine and water used in its operation. Efficiency rated water softeners shall have a rated salt efficiency of not less than 3350 grains of total hardness exchange per pound of salt (based on NaCl equivalency) (477 grams of total hardness exchange per kilogram of salt), and shall not deliver more salt than its listed rating. The efficiency is measured by a laboratory test described in NSF/ANSI 44. The test represents the maximum possible efficiency the system can achieve. Operational efficiency us to individual application factors including water hardness, water usage, and other contaminants that reduce the softener's capacity.

Refer to the Specifications, Familiarization and Warranty section of this Owner's Guide (P/N 01021076) for more specific product information. To avoid contamination from improper handling and installation, your system should only be installed and serviced by your Culligan dealer. Performance will vary based on local water conditions. The substances reduced by this system are not necessarily in your water.

Culligan water softeners are designed to work with any salt of good quality, although it is recommended that you ask your local Culligan dealer for his suggestion on the best type and grade of salt to use in this softener.

NOTICE This softener is not intended to be used for treating water that is microbiologically unsafe or of unknown quality without adequate disinfection before or after the system.

<sup>†</sup>The efficiency rated dosage is only valid at the 2 lb. salt dosage and maximum service flow rate for 9" models.



Culligan knows the more informed you are about your water treatment systems, the more confident you will be about its performance. It's because of this and more than seventy years of commitment to customer satisfaction that Culligan is providing this Performance Data Sheet to its customers.

NOTICE	Read this Performance Data Sheet and compare the capabilities of this unit with your actual
	water treatment needs. It is recommended that before purchasing a water treatment unit,
	you have your water supply tested to determine your actual water treatment needs.

Manufacturer:

Culligan International Company 9399 W. Higgins Rd., Suite 1100, Rosemont, IL 60018 USA (847) 430-2800 www.culligan.com

Product: Culligan High Efficiency 9" Upflow Water Softener with Aqua-Sensor® Sensing Device

#### Testing Conditions & Results:

Flow Rate:	9.0 gpm @ 11 psi	Capacity:	9,792 grains @ 2.0 lb. salt
Pressure:	30–40 psi (2.1–2.8 kg/cm2)		17,366 grains @ 4.0 lb. salt
Acidity:	Non-Corrosive		27,306 grains @ 8.0 lb. salt
Temperature:	68°F (20°C)	pH:	7.6
Efficiency Rated Dosage <sup>†</sup>	: 4,896 gr/lb		

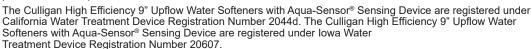
#### **Softener Specifications:**

Service Flow Rate: 9.0 gpm	Pressure Drop at Max. Flow Rate: 11 psi			
Operating Temp. Range: 33–120°F (0–49°C)	Max. Drain Flow Rate: 2.2 gpm			
Working Press. Range: 20–125 psi (1.4–8.5 kg/cm <sup>2</sup> )	Oper. Press. Range (Canada): 20–90 psi (1.4–6.3 kg/cm <sup>2</sup> )			

Name of Substance	USEPA Max. Contaminant Level	рН	Flow Rate	Pressure
Barium	2.0 mg/L	7.5 + 0.5	9.0 gpm	11 (psig)
Radium 226/228	5 pCi/L	7.5 + 0.5	9.0 gpm	11 (psig)

This system is certified for barium and radium 226/228 reduction based on hardness reduction. It is recommended you test your water every six months to ensure the system is performing properly and that hardness, and therefore barium and radium 226/228, are being reduced.

The Culligan High Efficiency 9" Upflow Water Softeners with Aqua-Sensor® Sensing Device are tested and certified by WQA against NSF/ANSI Standard 372, CSA B483.1, NSF/ANSI Standard 44 for the effective reduction of hardness (calcium and magnesium), barium, and radium 226/228, as verified and substantiated by test data. To maintain product certification and ensure uniform performance, the product is retested on a consistent basis.



An efficiency rated water softener is a DIR softener which also complies with specific performance specifications intended to minimize the amount of regenerant brine and water used in its operation. Efficiency rated water softeners shall have a rated salt efficiency of not less than 3350 grains of total hardness exchange per pound of salt (based on NaCl equivalency) (477 grams of total hardness exchange per kilogram of salt), and shall not deliver more salt than its listed rating. The efficiency is measured by a laboratory test described in NSF/ANSI 44. The test represents the maximum possible efficiency the system can achieve. Operational efficiency is the actual efficiency achieved after the system has been installed. It is typically less than the efficiency due to individual application factors including water hardness, water usage, and other contaminants that reduce the softener's capacity.

Refer to the Specifications, Familiarization and Warranty section of this Owner's Guide (P/N 01021076) for more specific product information. To avoid contamination from improper handling and installation, your system should only be installed and serviced by your Culligan dealer. Performance will vary based on local water conditions. The substances reduced by this system are not necessarily in your water.

Culligan water softeners are designed to work with any salt of good quality, although it is recommended that you ask your local Culligan dealer for his suggestion on the best type and grade of salt to use in this softener.

NOTICE This softener is not intended to be used for treating water that is microbiologically unsafe or of unknown quality without adequate disinfection before or after the system.

<sup>†</sup>The efficiency rated dosage is only valid at the 2 lb. salt dosage and maximum service flow rate

# Performance Data Sheet

Culligan High Efficiency 9" Upflow Water Softener with Aqua-Sensor® Sensing Device





# Performance Data Sheet

Culligan High Efficiency 10" Upflow Water Softener with Soft-Minder<sup>®</sup> Meter Culligan knows the more informed you are about your water treatment systems, the more confident you will be about its performance. It's because of this and more than seventy years of commitment to customer satisfaction that Culligan is providing this Performance Data Sheet to its customers.

NOTICE Read this Performance Data Sheet and compare the capabilities of this unit with your actual water treatment needs. It is recommended that before purchasing a water treatment unit, you have your water supply tested to determine your actual water treatment needs.

Manufacturer: Culligan International Company 9399 W. Higgins Rd., Suite 1100, Rosemont, IL 60018 USA (847) 430-2800 www.culligan.com

Product: Culligan High Efficiency 10" Upflow Water Softener with Soft-Minder® Meter

#### **Testing Conditions & Results:**

Flow Rate:	9.4 gpm @ 12 psi	Capacity:	15,314 grains @ 3.0 lb. salt
Pressure:	30–40 psi (2.1–2.8 kg/cm2)		24,999 grains @ 6.0 lb. salt
Acidity:	Non-Corrosive		37,674 grains @ 12.0 lb. salt
Temperature:	68°F (20°C)	pH:	7.6
Efficiency Rated Dosage <sup>†</sup>	: 5,105 gr/lb		

#### Softener Specifications:

Service Flow Rate: 9.4 gpm Operating Temp. Range: 33–120°F (0–49°C) Working Press. Range: 20–125 psi (1.4–8.5 kg/cm<sup>2</sup>) Pressure Drop at Max. Flow Rate: 12 psi Max. Drain Flow Rate: 2.3 gpm Oper. Press. Range (Canada): 20–90 psi (1.4–6.3 kg/cm<sup>2</sup>)

Name of Substance	USEPA Max. Contaminant Level	рН	Flow Rate	Pressure
Barium	2.0 mg/L	7.5 + 0.5	9.4 gpm	12 (psig)
Radium 226/228	5 pCi/L	7.5 + 0.5	9.4 gpm	12 (psig)

This system is certified for barium and radium 226/228 reduction based on hardness reduction. It is recommended you test your water every six months to ensure the system is performing properly and that hardness, and therefore barium and radium 226/228, are being reduced.

The Culligan High Efficiency 9" Upflow Water Softeners with Aqua-Sensor® Sensing Device are tested and certified by WQA against NSF/ANSI Standard 372, CSA B483.1, NSF/ANSI Standard 44 for the effective reduction of hardness (calcium and magnesium), barium, and radium 226/228, as verified and substantiated by test data. To maintain product certification and ensure uniform performance, the product is retested on a consistent basis.



The Culligan High Efficiency 10" Upflow Water Softeners with Soft-Minder® Meter are registered under California Water Treatment Device Registration Number 2043c. The Culligan High Efficiency 10" Upflow Water Softeners with Soft-Minder® Meter are registered under Iowa Water Treatment Device Registration Number 20608.

An efficiency rated water softener is a DIR softener which also complies with specific performance specifications intended to minimize the amount of regenerant brine and water used in its operation. Efficiency rated water softeners shall have a rated salt efficiency of not less than 3350 grains of total hardness exchange per pound of salt (based on NaCl equivalency) (477 grams of total hardness exchange per kilogram of salt), and shall not deliver more salt than its listed rating. The efficiency is measured by a laboratory test described in NSF/ANSI 44. The test represents the maximum possible efficiency the system can achieve. Operational efficiency is the actual efficiency achieved after the system has been installed. It is typically less than the efficiency due to individual application factors including water hardness, water usage, and other contaminants that reduce the softener's capacity.

Refer to the Specifications, Familiarization and Warranty section of this Owner's Guide (P/N 01021076) for more specific product information. To avoid contamination from improper handling and installation, your system should only be installed and serviced by your Culligan dealer. Performance will vary based on local water conditions. The substances reduced by this system are not necessarily in your water.

Culligan water softeners are designed to work with any salt of good quality, although it is recommended that you ask your local Culligan dealer for his suggestion on the best type and grade of salt to use in this softener.

NOTICE This softener is not intended to be used for treating water that is microbiologically unsafe or of unknown quality without adequate disinfection before or after the system.

<sup>†</sup>The efficiency rated dosage is only valid at the 3 lb. salt dosage and maximum service flow rate for 10" models.



Culligan knows the more informed you are about your water treatment systems, the more confident you will be about its performance. It's because of this and more than seventy years of commitment to customer satisfaction that Culligan is providing this Performance Data Sheet to its customers.

NOTICE Read this Performance Data Sheet and compare the capabilities of this unit with your actual water treatment needs. It is recommended that before purchasing a water treatment unit, you have your water supply tested to determine your actual water treatment needs.

Manufacturer: Culligan International Company 9399 W. Higgins Rd., Suite 1100, Rosemont, IL 60018 USA (847) 430-2800 www.culligan.com

Product: Culligan High Efficiency 10" Upflow Water Softener with Aqua-Sensor® Sensing Device

#### **Testing Conditions & Results:**

Flow Rate:	9.4 gpm @ 12 psi	Capacity:	15,314 grains @ 3.0 lb. salt
Pressure:	30–40 psi (2.1–2.8 kg/cm2)		24,999 grains @ 6.0 lb. salt
Acidity:	Non-Corrosive		37,674 grains @ 12.0 lb. salt
Temperature:	68°F (20°C)	pH:	7.6
Efficiency Rated Dosaget	: 5,105 gr/lb		

#### **Softener Specifications:**

Service Flow Rate: 9.4 gpm Operating Temp. Range: 33–120°F (0–49°C) Working Press. Range: 20–125 psi (1.4–8.5 kg/cm<sup>2</sup>)

Pressure Drop at Max. Flow Rate: 12 psi Max. Drain Flow Rate: 2.3 gpm Oper. Press. Range (Canada): 20–90 psi (1.4–6.3 kg/cm<sup>2</sup>)

Name of Substance	USEPA Max. Contaminant Level	рН	Flow Rate	Pressure
Barium	2.0 mg/L	7.5 + 0.5	9.4 gpm	12 (psig)
Radium 226/228	5 pCi/L	7.5 + 0.5	9.4 gpm	12 (psig)

This system is certified for barium and radium 226/228 reduction based on hardness reduction. It is recommended you test your water every six months to ensure the system is performing properly and that hardness, and therefore barium and radium 226/228, are being reduced.

The Culligan High Efficiency 10" Upflow Water Softeners with Aqua-Sensor® Sensing Device are tested and certified by WQA against NSF/ANSI Standard 372, CSA B483.1, NSF/ANSI Standard 44 for the effective reduction of hardness (calcium and magnesium), barium, and radium 226/228, as verified and substantiated by test data. To maintain product certification and ensure uniform performance, the product is retested on a consistent basis.

The Culligan High Efficiency 10" Upflow Water Softeners with Aqua-Sensor® Sensing Device are registered under California Water Treatment Device Registration Number 2043d. The Culligan High Efficiency 10" Upflow Water Softeners with Aqua-Sensor® Sensing Device are registered under Iowa Water Treatment Device Registration Number 20608.

An efficiency rated water softener is a DIR softener which also complies with specific performance specifications intended to minimize the amount of regenerant brine and water used in its operation. Efficiency rated water softeners shall have a rated salt efficiency of not less than 3350 grains of total hardness exchange per pound of salt (based on NaCl equivalency) (477 grams of total hardness exchange per kilogram of salt), and shall not deliver more salt than its listed rating. The efficiency is measured by a laboratory test described in NSF/ANSI 44. The test represents the maximum possible efficiency the system can achieve. Operational efficiency is the actual efficiency achieved after the system has been installed. It is typically less than the efficiency due to individual application factors including water hardness, water usage, and other contaminants that reduce the softener's capacity.

Refer to the Specifications, Familiarization and Warranty section of this Owner's Guide (P/N 01021076)for more specific product information. To avoid contamination from improper handling and installation, your system should only be installed and serviced by your Culligan dealer. Performance will vary based on local water conditions. The substances reduced by this system are not necessarily in your water.

Culligan water softeners are designed to work with any salt of good quality, although it is recommended that you ask your local Culligan dealer for his suggestion on the best type and grade of salt to use in this softener.

NOTICE This softener is not intended to be used for treating water that is microbiologically unsafe or of unknown quality without adequate disinfection before or after the system.

<sup>†</sup>The efficiency rated dosage is only valid at the 3 lb. salt dosage and maximum service flow rate for 10" models



US

Performance

Culligan High Efficiency 10" Upflow Water Softener with Aqua-Sensor® Sensing Device



## Performance Data Sheet

Culligan High Efficiency Municipal 9" Water Softener Culligan knows the more informed you are about your water treatment systems, the more confident you will be about its performance. It's because of this and more than seventy years of commitment to customer satisfaction that Culligan is providing this Performance Data Sheet to its customers.

NOTICE Read this Performance Data Sheet and compare the capabilities of this unit with your actual water treatment needs. It is recommended that before purchasing a water treatment unit, you have your water supply tested to determine your actual water treatment needs.

Manufacturer: Culligan International Company 9399 W. Higgins Rd., Suite 1100, Rosemont, IL 60018 USA

(847) 430-2800 <u>www.culligan.com</u>

Product: Culligan High Efficiency Municipal 9" Water Softener

#### **Testing Conditions & Results:**

Flow Rate: Pressure: Acidity: Temperature:	9.0 gpm @ 11 psi 30–40 psi (2.1–2.8 kg/cm2) Non-Corrosive 68°F (20°C)	Capacity: pH:	17,119 grains @ 4.0 lb. salt 25,232 grains @ 8.0 lb. salt 27,806 grains @ 12.0 lb. salt 7.6
Efficiency Rated Dosage <sup>†</sup> : Chlorine Taste and Odor C	4,280 gr/lb	P	

#### **Softener Specifications:**

Service Flow Rate: 9.0 gpm Operating Temp. Range: 33–120°F (0–49°C) Working Press. Range: 20–125 psi (1.4–8.5 kg/cm<sup>2</sup>) Pressure Drop at Max. Flow Rate: 11 psi Max. Drain Flow Rate: 2.6 gpm Oper. Press. Range (Canada): 20–90 psi (1.4–6.3 kg/cm<sup>2</sup>)

## **Substance Reduction**

While testing was performed under standard laboratory conditions, actual performance may vary.

Substance	Influent Challenge Concentration	Reduction Requirement
Chlorine	2.0 mg/L ±10%	≥50%
Particulate, Class V particles 30 to <50 µm	At least 1,000 particles/mL	≥85%

The Culligan HE Municipal 9" Water Softener is tested and certified by WQA against NSF/ANSI Standard 372, CSA B483.1, and NSF/ANSI Standard 44 for the effective reduction of hardness (calcium and magnesium), and NSF/ANSI Standard 42 for the effective reduction of Chlorine Taste and Odor, as verified and substantiated by test data. To maintain product certification and ensure uniform performance, the product is retested on a consistent basis.



An efficiency rated water softener is a DIR softener which also complies with specific performance

specifications intended to minimize the amount of regenerant brine and water used in its operation. Efficiency rated water softeners shall have a rated salt efficiency of not less than 3350 grains of total hardness exchange per pound of salt (based on NaCl equivalency) (477 grams of total hardness exchange per kilogram of salt), and shall not deliver more salt than its listed rating. The efficiency is measured by a laboratory test described in NSF/ANSI 44. The test represents the maximum possible efficiency the system can achieve. Operational efficiency is the actual efficiency achieved after the system has been installed. It is typically less than the efficiency due to individual application factors including water hardness, water usage, and other contaminants that reduce the softener's capacity.

Refer to the Specifications, Familiarization and Warranty section of this Owner's Guide (P/N 01021076) for more specific product information. To avoid contamination from improper handling and installation, your system should only be installed and serviced by your Culligan dealer. Performance will vary based on local water conditions. The substances reduced by this system are not necessarily in your water.

Culligan water softeners are designed to work with any salt of good quality, although it is recommended that you ask your local Culligan dealer for his suggestion on the best type and grade of salt to use in this softener.

NOTICE This softener is not intended to be used for treating water that is microbiologically unsafe or of unknown quality without adequate disinfection before or after the system.

<sup>†</sup>The efficiency rated dosage is valid only at the 4lb. salt dosage and 9.0 gpm flow rate for 9" models.



Performance

Culligan High

Municipal 10"

Water Softener

Efficiency

**Data Sheet** 

Culligan knows the more informed you are about your water treatment systems, the more confident you will be about its performance. It's because of this and more than seventy years of commitment to customer satisfaction that Culligan is providing this Performance Data Sheet to its customers.

NOTICE Read this Performance Data Sheet and compare the capabilities of this unit with your actual water treatment needs. It is recommended that before purchasing a water treatment unit, you have your water supply tested to determine your actual water treatment needs.

 Manufacturer:
 Culligan International Company 9399 W. Higgins Rd., Suite 1100, Rosemont, IL 60018 USA (847) 430-2800 www.culligan.com

 Product:
 Culligan High Efficiency Municipal 10" Water Softener

#### **Testing Conditions & Results:**

Flow Rate: 9.4 apm @ 11 psi Capacity: 21,399 grains @ 5.0 lb. salt Pressure: 30-40 psi (2.1-2.8 kg/cm2) 28,534 grains @ 10.0 lb. salt Acidity: Non-Corrosive 34,758 grains @ 15.0 lb. salt 68°F (20°C) pH: 76 Temperature: Efficiency Rated Dosage<sup>†</sup>: 4,280 gr/lb Chlorine Taste and Odor Capacity: 339,000 gallons

#### **Softener Specifications:**

Service Flow Rate: 9.4 gpm Operating Temp. Range: 33–120°F (0–49°C) Working Press. Range: 20–125 psi (1.4–8.5 kg/cm<sup>2</sup>) Pressure Drop at Max. Flow Rate: 11 psi Max. Drain Flow Rate: 2.6 gpm Oper. Press. Range (Canada): 20–90 psi (1.4–6.3 kg/cm<sup>2</sup>)

#### Substance Reduction

While testing was performed under standard laboratory conditions, actual performance may vary.

Substance	Influent Challenge Concentration	Reduction Requirement
Chlorine	2.0 mg/L ±10%	≥50%
Particulate, Class V particles 30 to <50 $\mu$ m	At least 1,000 particles/mL	≥85%

The Culligan HE Municipal 10" Water Softener is tested and certified by WQA against NSF/ANSI Standard 372, CSA B483.1, and NSF/ANSI Standard 44 for the effective reduction of hardness (calcium and magnesium), and NSF/ANSI Standard 42 for the effective reduction of Chlorine Taste and Odor, as verified and substantiated by test data. To maintain product certification and ensure uniform performance, the product is retested on a consistent basis.



An efficiency rated water softener is a DIR softener which also complies with specific performance specifications intended to minimize the amount of regenerant brine and water used in its operation.

Efficiency rated water softeners shall have a rated salt efficiency of not less than 3350 grains of total hardness exchange per pound of salt (based on NaCl equivalency) (477 grams of total hardness exchange per kilogram of salt), and shall not deliver more salt than its listed rating. The efficiency is measured by a laboratory test described in NSF/ANSI 44. The test represents the maximum possible efficiency the system can achieve. Operational efficiency is the actual efficiency achieved after the system has been installed. It is typically less than the efficiency due to individual application factors including water hardness, water usage, and other contaminants that reduce the softener's capacity.

Refer to the Specifications, Familiarization and Warranty section of this Owner's Guide (P/N 01021076) for more specific product information. To avoid contamination from improper handling and installation, your system should only be installed and serviced by your Culligan dealer. Performance will vary based on local water conditions. The substances reduced by this system are not necessarily in your water.

Culligan water softeners are designed to work with any salt of good quality, although it is recommended that you ask your local Culligan dealer for his suggestion on the best type and grade of salt to use in this softener.

NOTICE This softener is not intended to be used for treating water that is microbiologically unsafe or of unknown quality without adequate disinfection before or after the system.

<sup>†</sup>The efficiency rated dosage is valid only at the 5 lb. salt dosage and 9.4 gpm flow rate for 10" models.



# Performance Data Sheet

Culligan High Efficiency Municipal 12" Water Softener Culligan knows the more informed you are about your water treatment systems, the more confident you will be about its performance. It's because of this and more than seventy years of commitment to customer satisfaction that Culligan is providing this Performance Data Sheet to its customers.

NOTICE Read this Performance Data Sheet and compare the capabilities of this unit with your actual water treatment needs. It is recommended that before purchasing a water treatment unit, you have your water supply tested to determine your actual water treatment needs.

Manufacturer: Culligan International Company 9399 W. Higgins Rd., Suite 1100, Rosemont, IL 60018 USA (847) 430-2800 www.culligan.com

Product: Culligan High Efficiency Municipal 12" Water Softener

#### **Testing Conditions & Results:**

Flow Rate:	10.0 gpm @ 11 psi	Capacity:	29,062 grains @ 7.0 lb. salt
Pressure:	30–40 psi (2.1–2.8 kg/cm2)		43,990 grains @ 18.0 lb. salt
Acidity:	Non-Corrosive		49,343 grains @ 30.0 lb. salt
Temperature:	68°F (20°C)	pH:	7.6
Efficiency Rated Dosage <sup>†</sup> :	4,152 gr/lb		
Chlorine Taste and Odor C	Capacity: 621,000 gallons		

#### Softener Specifications:

Service Flow Rate: 10.0 gpm Operating Temp. Range: 33–120°F (0–49°C) Working Press. Range: 20–125 psi (1.4–8.5 kg/cm<sup>2</sup>)

Pressure Drop at Max. Flow Rate: 11 psi Max. Drain Flow Rate: 3.7 gpm Oper. Press. Range (Canada): 20–90 psi (1.4–6.3 kg/cm<sup>2</sup>)

#### **Substance Reduction**

While testing was performed under standard laboratory conditions, actual performance may vary.

Substance	Influent Challenge Concentration	<b>Reduction Requirement</b>
Chlorine	2.0 mg/L ±10%	≥50%
Particulate, Class V particles 30 to <50 $\mu$ m	At least 1,000 particles/mL	≥85%

The Culligan HE Municipal 12" Water Softener is tested and certified by WQA against NSF/ANSI Standard 372, CSA B483.1, and NSF/ANSI Standard 44 for the effective reduction of hardness (calcium and magnesium), and NSF/ANSI Standard 42 for the effective reduction of Chlorine Taste and Odor, as verified and substantiated by test data. To maintain product certification and ensure uniform performance, the product is retested on a consistent basis.



An efficiency rated water softener is a DIR softener which also complies with specific performance specifications intended to minimize the amount of regenerant brine and water used in its operation. Efficiency rated water softeners shall have a rated salt efficiency of not less than 3350 grains of total hardness exchange per pound of salt (based on NaCl equivalency) (477 grams of total hardness exchange per kilogram of salt), and shall not deliver more salt than its listed rating. The efficiency is measured by a laboratory test described in NSF/ANSI 44. The test represents the maximum possible efficiency the system can achieve. Operational efficiency is the actual efficiency achieved after the system has been installed. It is typically less than the efficiency due to individual application factors including water hardness, water usage, and other contaminants that reduce the softener's capacity.

Refer to the Specifications, Familiarization and Warranty section of this Owner's Guide (P/N 01021076) for more specific product information. To avoid contamination from improper handling and installation, your system should only be installed and serviced by your Culligan dealer. Performance will vary based on local water conditions. The substances reduced by this system are not necessarily in your water.

Culligan water softeners are designed to work with any salt of good quality, although it is recommended that you ask your local Culligan dealer for his suggestion on the best type and grade of salt to use in this softener.

NOTICE This softener is not intended to be used for treating water that is microbiologically unsafe or of unknown quality without adequate disinfection before or after the system.

<sup>†</sup>The efficiency rated dosage is valid only at the 7 lb. salt dosage and 10.0 gpm flow rate for 12" models.



Performance

**Culligan High** 

Municipal 14"

Water Softener

Efficiency

**Data Sheet** 

Culligan knows the more informed you are about your water treatment systems, the more confident you will be about its performance. It's because of this and more than seventy years of commitment to customer satisfaction that Culligan is providing this Performance Data Sheet to its customers.

NOTICE Read this Performance Data Sheet and compare the capabilities of this unit with your actual water treatment needs. It is recommended that before purchasing a water treatment unit, you have your water supply tested to determine your actual water treatment needs.

Manufacturer: Culligan International Company 9399 W. Higgins Rd., Suite 1100, Rosemont, IL 60018 USA (847) 430-2800 www.culligan.com

Product: Culligan High Efficiency Municipal 14" Water Softener

#### **Testing Conditions & Results:**

Flow Rate: 10.6 gpm @ 11 psi Capacity: 42,943 grains @ 10.7 lb. salt 30-40 psi (2.1-2.8 kg/cm2) 54,497 grains @ 18.0 lb. salt Pressure: Acidity: Non-Corrosive 66,230 grains @ 28.0 lb. salt Temperature: 68°F (20°C) pH: 7.6 Efficiency Rated Dosage<sup>†</sup>: 4,013 gr/lb Chlorine Taste and Odor Capacity: 935,000 gallons

#### Softener Specifications:

Service Flow Rate: 10.6 gpm Operating Temp. Range: 33–120°F (0–49°C) Working Press. Range: 20–125 psi (1.4–8.5 kg/cm²) Pressure Drop at Max. Flow Rate: 11 psi Max. Drain Flow Rate: 6.2 gpm Oper. Press. Range (Canada): 20–90 psi (1.4–6.3 kg/cm<sup>2</sup>)

#### Substance Reduction

While testing was performed under standard laboratory conditions, actual performance may vary.

Substance	Influent Challenge Concentration	Reduction Requirement
Chlorine	2.0 mg/L ±10%	≥50%
Particulate, Class V particles 30 to <50 µm	At least 1,000 particles/mL	≥85%

The Culligan HE Municipal 14" Water Softener is tested and certified by WQA against NSF/ANSI Standard 372, CSA B483.1, and NSF/ANSI Standard 44 for the effective reduction of hardness (calcium and magnesium), and NSF/ANSI Standard 42 for the effective reduction of Chlorine Taste and Odor, as verified and substantiated by test data. To maintain product certification and ensure uniform performance, the product is retested on a consistent basis.



An efficiency rated water softener is a DIR softener which also complies with specific performance specifications intended to minimize the amount of regenerant brine and water used in its operation. Efficiency rated water softeners shall have a rated salt efficiency of not less than 3350 grains of total hardness exchange per pound of salt (based on NaCl equivalency) (477 grams of total hardness exchange per kilogram of salt), and shall not deliver more salt than its listed rating. The efficiency is measured by a laboratory test described in NSF/ANSI 44. The test represents the maximum possible efficiency the system can achieve. Operational efficiency is the actual efficiency achieved after the system has been installed. It is typically less than the efficiency due to individual application factors including water hardness, water usage, and other contaminants that reduce the softener's capacity.

Refer to the Specifications, Familiarization and Warranty section of this Owner's Guide (P/N 01021076) for more specific product information. To avoid contamination from improper handling and installation, your system should only be installed and serviced by your Culligan dealer. Performance will vary based on local water conditions. The substances reduced by this system are not necessarily in your water.

Culligan water softeners are designed to work with any salt of good quality, although it is recommended that you ask your local Culligan dealer for his suggestion on the best type and grade of salt to use in this softener.

NOTICE This softener is not intended to be used for treating water that is microbiologically unsafe or of unknown quality without adequate disinfection before or after the system.

<sup>†</sup>The efficiency rated dosage is valid only at the 9 lb. salt dosage and 10.6 gpm flow rate for 14" models.



# Important Data on Your Water Softener

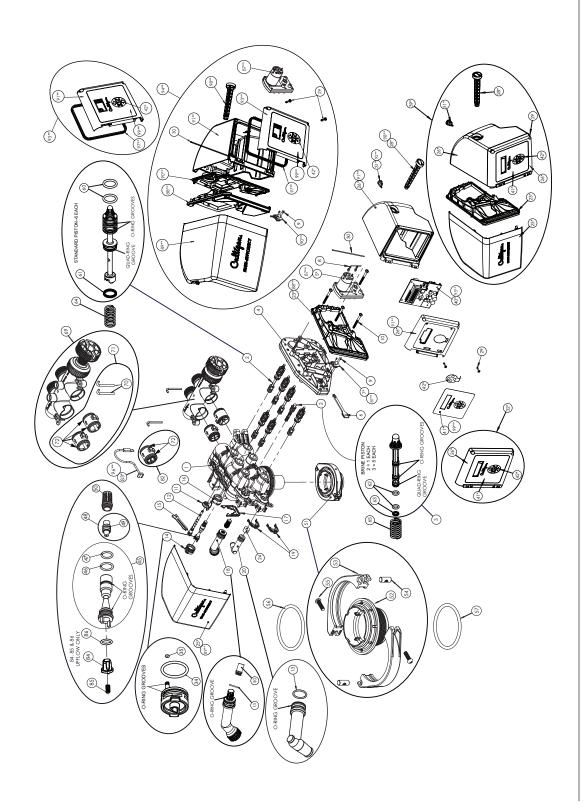
It is advisable to have the salesperson or installer fill in the information below for your future reference. If this has not been done, please ask for it, as it is necessary if you contact your dealer.

## Identification

Model Name	Catalog No.
Control Model No	Control Serial No
Date of Installation	Tank Serial No
Settings	
Time of Recharge	a.m. /p.m.
Regeneration Interval	days
Number of people in household	
Tank size	inches
Water Analysis	
Total Hardness	(gpm).
pH (acidity)	_ (pm).
Other	



High Efficiency Control Valve Assembly (Indoor/Outdoor)





ltem	Part Number	Description	
*	01023111	HE Indoor Control Valve, Downflow, Complete	
*	01023115	HE Indoor Control Valve, Upflow, Complete	
1	01023020	Valve Body	
2	01025267	Piston Rebuild Kit, Includes 6ea Standard Piston assemblies and 1ea Brine Piston Assembly	
3	P1022786	Brine Piston w/80 Duro Quad Seal, HE 1", 5ea	
4	01020440	Gear Box Assembly, Downflow	
	01022234	Gear Box Assembly, Upflow	
5*	01020240	Gearmotor, Indoor	
6	P1020415	Retainer, Gearmotor, 10ea	
7*	01020420	Wire Harness w/ Position Sensor, Indoor	
8	01022735	Wire Harness, Motor	
9	P1020433	Position Sensor Screw, 10ea	
10	P1020517	Gear Box Assembly Screw, 10ea	
11	P1020289	Dial-a-Softness Knob, 10ea	
12	P1020427	Dial-a-Softness Assembly w/ O-Rings, 10ea	
13	P0440268	O-Ring, Brine & Drain Elbow, 10ea/Kit	
14	P1020487	Eductor Plug Assembly w/ O-Rings, 10ea	
15	P1020290	Eductor Plug Retainer, 10ea	
16	P1023051	Dial-a-Softness Locking Plug, 10ea	
17	P1020291	Dial-a-Softness Locking Plug Retainer, 10ea	
18	P1034563	Brine Elbow Assembly, 10ea	
19	P1030127	Retainer, Brine & Drain Elbow, 10ea	
20	P1023021	Drain Elbow Assembly, 10ea	
23*	01033171	Enclosure Frame, Indoor	
24	P0331635	Backwash Flow Control, #2 Brown, 10ea	
	P0331636	Backwash Flow Control, #3 Green, 10ea	
	P0401031	Backwash Flow Control, Black, 10ea	
25*	01033172	Cover, Hood, Compact, HE Control, Indoor	
26*	_	Hood, Compact, HE Control, Indoor (not available for sale), Kit	
28*	P1031866	Enclosure Screw, Indoor 10ea/Kit	
29	P1031873	Enclosure Door Screw, 10ea/Kit	
30	P1031872	Enclosure Hinge, 10ea/Kit	
31*	P1000372	Strain Relief Fitting, Indoor 25ea/Kit	
32*	01033071	Enclosure Door Kit, Indoor	
34	P1021162	O-ring, Eductor Plug Assembly, Large, 10ea/Kit	
35	P1020424	O-ring, Eductor Plug Assembly, Small, 10ea/Kit	
39*	01033070	Electronics Enclosure Kit less Circuit Board, Indoor	
40*	01023447	Replacement Circuit Board, Indoor	
41*	P1031871	Circuit Board Label, Indoor, 10ea/Kit	
42*	P1020497	Keypad with Connector, indoor 10ea/Kit	
45	P1022796	Eductor Throat w/ O-rings, Downflow, Tan, 10ea	
	P1022723	Eductor Throat w/ O-rings, Downflow, Blue, 10ea	
	P1023712	Eductor Throat w/ O-rings, Upflow, Gray, 10ea	
	P1023713	Eductor Throat w/ O-rings, Upflow, White, 10ea	
46	P1020603	Eductor Throat O-ring, Large, 10ea/Kit	
47	P1020428	Eductor Throat O-ring, Small, 10ea/Kit	
48	P1013894	Eductor Nozzle w/ O-ring, Blue, 10ea	
	P1013895	Eductor Nozzle w/ O-ring, Beige, 10ea	
	P1024333	Eductor Nozzle w/ O-ring, Green, 10ea	
49	P0308438	O-ring, Eductor Nozzle, 10ea/Kit	
50	P1029422	Screen, 10ea/Kit	
51	01014153	Tank Adapter Assy, 1" valve to tank less O-Rings	
52	01013958	Tank Adapter, 1" Valve, Kit	
53	P1013958	Tank Clamp, 1" Valve, Kit	
54	P1013959	Tank Clamp Pin, 1" Valve, 10ea/Kit	
J <del>4</del>		Tank Clamp Pin, T valve, Toea/Kit Tank Clamp Screw, 1" Valve/3/4" bkt, 10ea/Kit	
55			
55 56	P0318383 P1014848	O-ring, Large, Valve to Tank Adapter, 25ea	

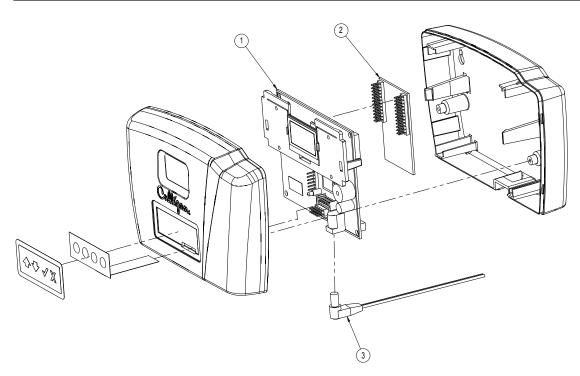
Item	Part Number	Description
60	P1020431	Main Piston O-ring, 25ea/Kit
61	P1025199	Main Piston Quad Ring, 25ea/Kit
62	P1020426	Brine Piston O-ring 25ea/Kit
63	— D4000050	Brine Piston Quad Ring (not available for sale), Kit
64 65	P1020252	Main Piston Spring, 10ea
69	P1020286 01018760	Brine Piston Spring 10ea Bypass Valve, Rotary
70	P1009075	Retaining Clip, 1" Bypass valve, 10ea/Kit
71	01014033	Coupling Kit - 1" Bypass
72	P1009099	O-ring, Couplings/Meters, 50ea/Kit
82	01026849	Meter Kit Assembly, HE 1", LF
83*	01023117	Wire Harness, Meter, 28" Long, Indoor
84	P1030149	Half Ball w/ Post, Upflow Only, 10ea (only upflow models)
85	P1030150	Spring, Upflow Only, 10ea (only upflow models)
86	P0447986	O-ring, 10ea (only upflow models
***	P0451701	Hose Clamp, Drain, 25ea
***	01018249	1¼" Straight Through Adapter
***	01018755	Rebuild Kit - 1"/1¼" Rotary Bypass
***	P1016467	Replacement O-Ring for Bypass Valve Stem, 50ea/Kit
***	01010783	1" Copper Adapter Kit, (1" Bypass)
***	01016564	3/4" Copper Adapter Kit (1" Bypass)
***	01016565	3/4" Elbow Copper Adapter Kit (1" Bypass)
***	P1018757	1" NPT Female Elbow Kit (1" Rotary Bypass), 10ea
***	P1009856	Gasket, Copper Plumbing Adapters, 25ea
***	01031826 01031921	Transformer, Single Output, 20'
***	01031921	Transformer, Single Output, 40' (optional)
***		Auxiliary Board (optional)
***	P1006498	Plug, Indoor 10ea
		Outdoor Part Numbers
**	01025717	HE Outdoor Control Valve, Downflow, Complete
**	01025718	HE Outdoor Control Valve, Upflow, Complete
87**	—	Wire Harness w/Position Sensor, Outdoor (not available for sale), Kit
88**	01031879	Frame, Hood Compact, HE Control, Outdoor
89**	01031881	HE 1" Control Valve Cover, Outdoor
90**	—	Compartment Plate w/Gaskets, Outdoor, (not available for sale), Kit
91**	—	Hood, Compact, HE Control, Outdoor (not available for sale), Kit
92**	P1025274	Strain Relief Fitting, Outdoor, 10ea
94**	01033331	Electronics Enclosure Kit less Circuit Board, Outdoor
95**	01020745	Replacement Circuit Board, Outdoor
96**	01025282	Wire Harness, Meter, 28" Long, Outdoor
97**	P1033068	Door Seal, Outdoor, 10ea/Kit
98**	P1031880	Enclosure Screw, Outdoor10ea/Kit
99**	01033330	Enclosure Door Kit, Outdoor
100**	01033061	Gearmotor, Outdoor, Kit
101**	P1031885	Circuit Board Label, Outdoor, 10ea/Kit
**	01031827	Outdoor Transformer, Single Output, 40'
**	P1025264	Strain Relief Fitting, Outdoor, 10ea
**	P1025277	Liquid Tight Hole Plug, Outdoor, 10ea
	JI Y Part Numbe	

\*Indoor ONLY Part Number \*\*Outdoor ONLY Part Number \*\*\* Not shown

ΙL



# Remote Display and Accessories



ltem	Part No.	Description	
	01020553	Remote Display Assembly, Softener/Filter - 915 MHz, North American English Version	
	D1025235	Remote Display Assembly, Softener/Filter - 869 MHz, European English Version	
	D1020608 Remote Display Assembly, Softener/Filter - 869 MHz, European French Version		
	D1025110	Remote Display Assembly, Softener/Filter - 869 MHz, European Italian Version	
	D1025111	Remote Display Assembly, Softener/Filter - 869 MHz, European Spanish Version	
1	01020749	Circuit Board, Remote Soft/Filt, English Replacement	
1	01024866	Circuit Board, Remote Soft/Filt, French Replacement	
1	01025114	Circuit Board, Remote Soft/Filt, Spanish Replacement	
2	01020751	Circuit Board, RF, GBE, 869 MHz, European Version	
3	01029455	Transformer, North American Version	
Acce	ssories		
	01031244	WiFi Accessory Board	
	01020747	Modem Circuit Board	
	01022238	Alarm Relay Board	
	01026885	SBT Sensor w/Chamber, HE Indoor	
	01027289	SBT Sensor w/Chamber, HE Outdoor	
	01031925	Kit, Aqua-Sensor, Hanging, HH, Indoor, 20' cable	
	01031926	Kit, Aqua-Sensor, Hanging, HH, Indoor, 40' cable	
	01031927	Kit, Aqua-Sensor, Hanging HE 1, Outdoor, 40' cable	



## **Parts List**

**Tank Assembly** 

			$\sim$		Item	Part No.	Description	Q
2		E			1	01016350	Tank Replacement, 10", w/ Fillport, Empty	
9			(4)			01016347	Tank Replacement, 9", w/o Fillport, Empty	
		Cullforny		(5)		01016348	Tank Replacement, 10", w/o Fillport, Empty	Γ
1_				_6	2	P1009847	Top Strainer - Fine Slot, 10ea	
				$\overline{\gamma}$		P1011195	Top Strainer - Wide Slot, 10 ea	<u> </u>
				Ý	3	P1009099	O-Ring, Manifold, 50ea	· -
				ţ	4	01016176	Outlet Manifold - 9"	
			Comments of the second s	Ī		01014539	Outlet Manifold - 10"	-
			8	2		01018846	Outlet Manifold - 12"	<u> </u>
			I I I	ß		01016429	Outlet Manifold - 14"	
					5	P1017434	O-Ring, Plug and Sensor, 10ea	
					6	01015122	Plug	
				±9	7	01031925	Kit, Aqua-Sensor, Hanging, HH, Indoor, 20' cable	-
						01031926	Kit, Aqua-Sensor, Hanging, HH, Indoor, 40' cable	
			)			01031927	Kit, Aqua-Sensor, Hanging HE 1, Outdoor, 40' cable	
				· · · · · ·	8	01031829	Transformer, Aqua-Sensor, Indoor, 20' cable	
	·							·
tem	Part No.		Description	Qty		01031922	Transformer, Aqua-Sensor, Indoor, 40' cable	
<b>tem</b>	<b>Part No.</b> 01016617	Tank As 9" w/ Fill	sembly, lport, Complete	Qty		01031922 01031830	Transformer, Aqua-Sensor,	
		Tank Ass 9" w/ Fill Tank Ass	sembly,	Qty	9		Transformer, Aqua-Sensor, Indoor, 40' cable Transformer, Aqua-Sensor,	
	01016617	Tank Ass 9" w/ Fill Tank Ass w/ Fillpo Tank Ass	sembly, Iport, Complete sembly, 10" rt, Complete sembly, 12"	Qty	9	01031830	Transformer, Aqua-Sensor, Indoor, 40' cable Transformer, Aqua-Sensor, Outdoor, 40' cable	
	01016617 01016618 01017192	Tank Ass 9" w/ Fill Tank Ass w/ Fillpo Tank Ass w/ Fillpo	sembly, lport, Complete sembly, 10" rt, Complete sembly, 12" rt, Complete, Less Media	Qty	9	01031830 01016174	Transformer, Aqua-Sensor, Indoor, 40' cable Transformer, Aqua-Sensor, Outdoor, 40' cable Culligan Emblem	· · · · · · · · · · · · · · · · · · ·
	01016617 01016618	Tank Ass 9" w/ Fill Tank Ass w/ Fillpo Tank Ass w/ Fillpo Tank Ass	sembly, Iport, Complete sembly, 10" rt, Complete sembly, 12"	Qty		01031830 01016174 00156001 00160702 "Specifications"	Transformer, Aqua-Sensor, Indoor, 40' cable Transformer, Aqua-Sensor, Outdoor, 40' cable Culligan Emblem Cullex, 1 Cubic Foot Cullsan, 20 lb bag <u>on page 6</u> for the amount of Cull	ex
1 1	01016617 01016618 01017192	Tank Ass 9" w/ Fill Tank Ass w/ Fillpo Tank Ass w/ Fillpo Tank Ass w/ Fillpo Tank Ass	sembly, lport, Complete sembly, 10" rt, Complete sembly, 12" rt, Complete, Less Media sembly, 14" rt, Complete, Less Media	Qty		01031830 01016174 00156001 00160702	Transformer, Aqua-Sensor, Indoor, 40' cable Transformer, Aqua-Sensor, Outdoor, 40' cable Culligan Emblem Cullex, 1 Cubic Foot Cullsan, 20 lb bag <u>on page 6</u> for the amount of Cull	ex
	01016617 01016618 01017192 01017194	Tank Ass 9" w/ Fill Tank Ass w/ Fillpo Tank Ass w/ Fillpo Tank Ass 9" w/o F Tank Ass	sembly, Iport, Complete sembly, 10" rt, Complete sembly, 12" rt, Complete, Less Media sembly, 14" rt, Complete, Less Media sembly, illport, Complete	Qty		01031830 01016174 00156001 00160702 "Specifications"	Transformer, Aqua-Sensor, Indoor, 40' cable Transformer, Aqua-Sensor, Outdoor, 40' cable Culligan Emblem Cullex, 1 Cubic Foot Cullsan, 20 lb bag <u>on page 6</u> for the amount of Cull	ex

Qty

1

1

1

1

1

1

2 1

1

1

1

1

1

1

1

\*

\*

# **High Efficiency Municipal** Replacement Media Packs

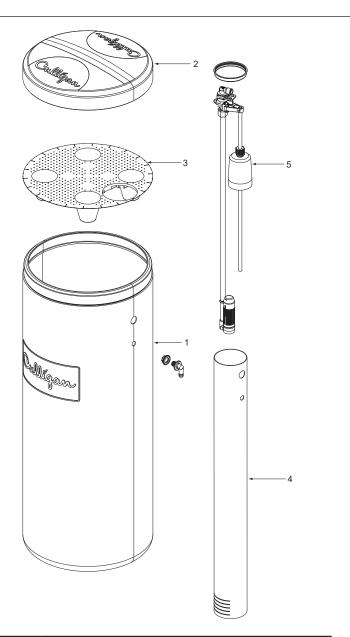
(Includes, underbedding, Cullex, and Carbon)

Part No.	Description	Med	lia Qua	ntity
		Cullex	Carbon	Cullsan
01019848	Culligan HE Municipal Media Replacement Kit for 9" Tanks (2 boxes)	0.8 ft3	6 lbs	12 lbs
01019849	Culligan HE Municipal Media Replacement Kit for 10" Tanks (2 boxes)	1.0 ft3	8 lbs	15 lbs
01019850	Culligan HE Municipal Media Replacement Kit for 12" Tanks (2 boxes)	1.5 ft3	12 lbs	20 lbs
01019851	Culligan HE Municipal Media Replacement Kit for 14" Tanks (3 boxes)	2.3 ft3	18 lbs	25 lbs
	01019848 01019849 01019850	01019848       Culligan HE Municipal Media Replacement Kit for 9" Tanks (2 boxes)         01019849       Culligan HE Municipal Media Replacement Kit for 10" Tanks (2 boxes)         01019850       Culligan HE Municipal Media Replacement Kit for 12" Tanks (2 boxes)	Cullex       Cullex         01019848       Culligan HE Municipal Media Replacement Kit for 9" Tanks (2 boxes)       0.8 ft3         01019849       Culligan HE Municipal Media Replacement Kit for 10" Tanks (2 boxes)       1.0 ft3         01019850       Culligan HE Municipal Media Replacement Kit for 12" Tanks (2 boxes)       1.5 ft3	Cullex       Cullex       Carbon         01019848       Culligan HE Municipal Media Replacement Kit for 9" Tanks (2 boxes)       0.8 ft3       6 lbs         01019849       Culligan HE Municipal Media Replacement Kit for 10" Tanks (2 boxes)       1.0 ft3       8 lbs         01019850       Culligan HE Municipal Media Replacement Kit for 12" Tanks (2 boxes)       1.5 ft3       12 lbs





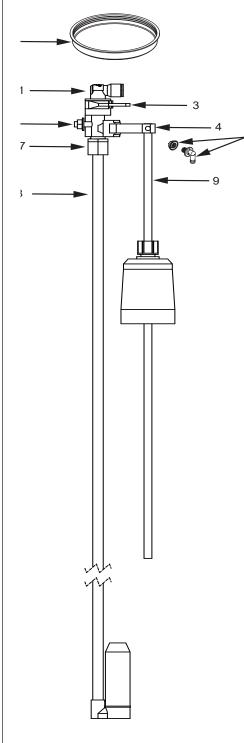
16" and 18" Brine System



Item	Part No.	Description
—	01018705	Brine System, 250 lb
—	01018715	Brine System, 375 lb
1	01018709	Replacement Tank, 250 lb
	01018716	Replacement Tank, 375 lb
2	—	Cover, 250 lb (not available for sale)
	01018717	Cover, 375 lb
3	01018707	Salt Plate, 250 lb
	01018713	Salt Plate, 375 lb
4	01018708	Brine Chamber, 250 lb & 375 lb
5	01035282	Brine Valve



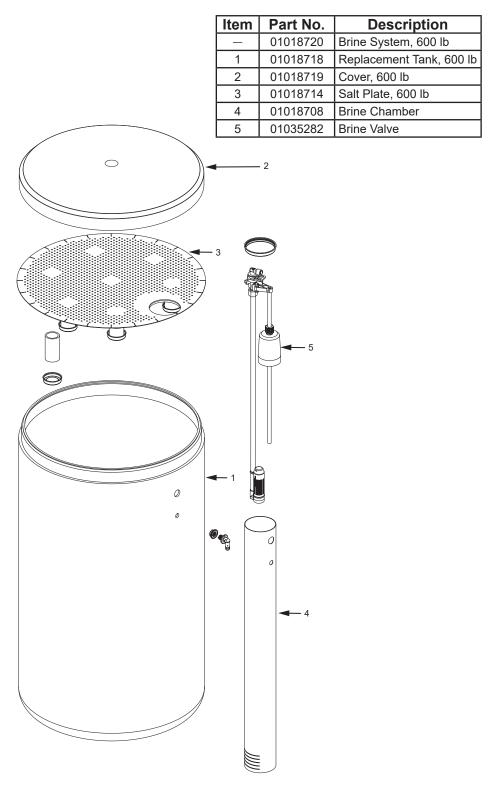
Brine Valve Assembly



Item	Part No.	Description
_	01035282	Brine Valve
1	01035204	BLFC Elbow - 0.45 gpm
	01018711	BLFC Elbow - 0.8 gpm
2	P1020194	Brine Well Cap - 24 Pack
3	P1020191	Retaining Clip - 24 Pack
4	P1020192	Pin - 24 Pack
5	P1020193	5/16" Nut - 24 Pack
6	P1020190	Overflow Fitting w/ Nut - 24 Pack
7	P1020195	3/8" Nut - 24 Pack
8	P1020198	Air check Assembly - 24 Pack
9	P1020197	Float - 24 Pack

6





24" Brine System



# Culligan Limited Warranty

# **Culligan High Efficiency Automatic Water Conditioners**

You have just purchased one of the finest water conditioners made. As an expression of our confidence in Culligan International Company products, your water conditioner is warranted to the original end-user, when installed in accordance with Culligan specifications, against defects in material and workmanship from the date of original installation, as follows:

For a period of ONE YEAR	The entire conditioner and Culligan HE Municipal Media
For a period of FIVE YEARS	Remote display, modem, Soft-Minder <sup>®</sup> meter, Smart Brine probe, or Aqua-Sensor <sup>®</sup> probe, if so equipped.
For a period of TEN YEARS	High Efficiency circuit board, control valve body, excluding internal parts. The salt storage container, brine valve and all its component parts
For the LIFETIME of the original consumer purchaser	The Quadra-Hull™ conditioner tank and the Cullex <sup>®</sup> resin

If a part described above is found defective within the specified period, you should notify your independently operated Culligan dealer and arrange a time during normal business hours for the dealer to inspect the water conditioner on your premises. Any part found defective within the terms of this warranty will be repaired or replaced by the dealer. You pay only freight from our factory and local dealer charges.

We are not responsible for damage caused by accident, fire, flood, freezing, Act of God, misuse, misapplication, neglect, oxidizing agents (such as chlorine, ozone, chloramines and other related components), alteration, installation or operation contrary to our written instructions, or by the use of accessories or components which do not meet Culligan specifications, is not covered by this warranty. Refer to the specifications section in the Installation and Operating manual for application parameters.

Our product performance specifications are furnished with each water conditioning unit. TO THE EXTENT PERMITTED BY LAW, CULLIGAN DISCLAIMS ALL IMPLIED WARRANTIES, INCLUDING WITHOUT LIMITATION WARRANTIES OF MERCHANTABILITY AND FITNESS FOR PARTICULAR PURPOSE; TO THE EXTENT REQUIRED BY LAW, ANY SUCH IMPLIED WARRANTIES ARE LIMITED IN DURATION TO THE ONE-YEAR PERIOD SPECIFIED ABOVE FOR THE ENTIRE CONDITIONER. As a manufacturer, we do not know the characteristics of your water supply or the purpose for which you are purchasing a water conditioner. The quality of water supplies may vary seasonally or over a period of time, and your water usage rate may vary as well. Water characteristics can also differ considerably if your water conditioner is moved to a new location. For these reasons, we assume no liability for the determination of the proper equipment necessary to meet your requirements, and we do not authorize others to assume such obligations for us. Further, we assume no liability and extend no warranties, express or implied, for the use of this product with a non-potable water source. OUR OBLIGATIONS UNDER THIS WARRANTY ARE LIMITED TO THE REPAIR OR REPLACEMENT OF THE FAILED PARTS OF THE WATER CONDITIONER, AND WE ASSUME NO LIABILITY WHATSOEVER FOR DIRECT, INCIDENTAL, CONSEQUENTIAL, SPECIAL, GENERAL, OR OTHER DAMAGES.

Some states do not allow the exclusion of implied warranties or limitations on how long an implied warranty lasts, so the above limitation may not apply to you. Similarly, some states do not allow the exclusion of incidental or consequential damages, so the above limitation or exclusion may not apply to you. This warranty gives you specific legal rights, and you may also have other rights which vary from state to state. Consult your telephone directory for your local independently operated Culligan dealer, or write Culligan International Company for warranty and service information.

## **Culligan International Company**

9399 W. Higgins Road, Suite 1100 Rosemont, Illinois 60018 <u>www.culligan.com</u>



# Notes